# EUROPEAN CHAMPIONSHIP *CAppaloosa Horse Show*

## PATTERNS

79



2019



European-Championship 6 Appaloosa 5 SHOW 6

## Index

Youth Novice Hunt Seat Equitation (18 & Under) Youth Novice Horsemanship (18 & Under) Youth Novice Showmanship (18 & Under)

Youth Hunt Seat Equitation (18 & Under) Youth Horsemanship (18 & Under) Youth Showmanship (18 & Under) Youth Trail Youth Western Riding (18 & Under) Youth Ranch Trail (18 & Under) Youth Ranch Riding (18 & Under) Youth Reining (18 & Under) Youth English Showmanship (18 & Under) Youth Bareback Horsemanship (18 & Under)

Non-pro Novice Horsemanship Non-pro Novice Showmanship Non-pro Novice Hunt Seat Equitation Non-pro Novice Reining Non-pro Horsemanship Non-pro Western Riding Non-pro Western Riding Non-pro Hunt Seat Equitation Non-pro Hunt Seat Equitation Non-pro Ranch Trail Novice Non Pro Trail Non Pro Trail Non-pro Ranch Riding Non-pro Reining Non-pro Bareback Horsemanship

European Championship Appaloosa SHOW Green Trail In Hand Trail Junior Trail Senior Trail Green Western Riding Open Western Riding Open Ranch Trail Open Junior Ranch Riding Open Senior Ranch Riding Open Hunter Hack Open Junior Reining Open Senior Reining

Jackpot Showmanship Jackpot Horsemanship Jackpot Ranch Riding Jackpot Reining

Eurocup Horsemanship Eurocup Showmanship Eurocup Hunt Seat Equitation Eurocup Ranch Riding Eurocup Trail

European Championship Appaloosa SHOW

#### Youth Novice Hunt Seat Equitation (18 & Under)

Show Date: 09-05-2019

ທ

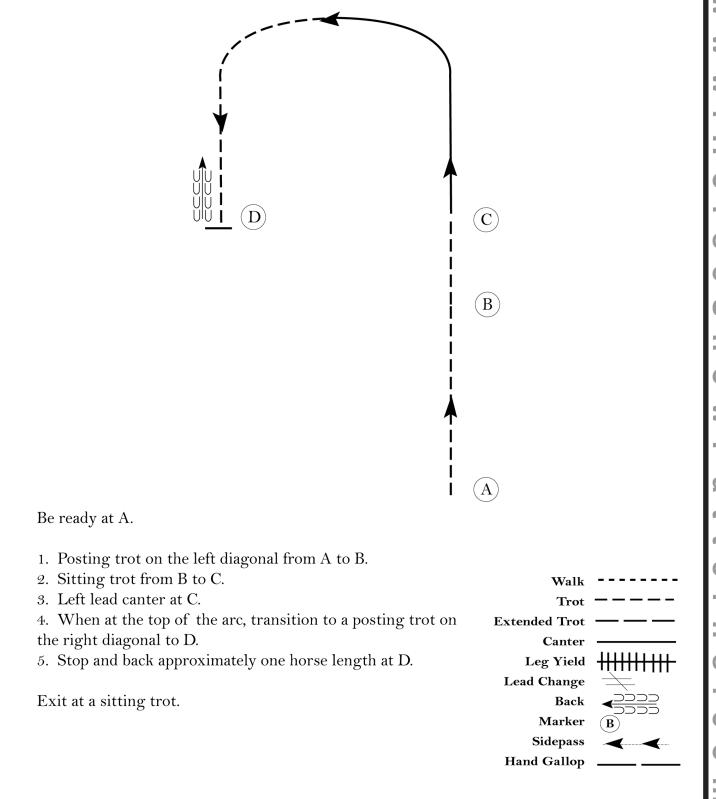
Φ

ShowPatt

Ð

ທ

w w . H o r

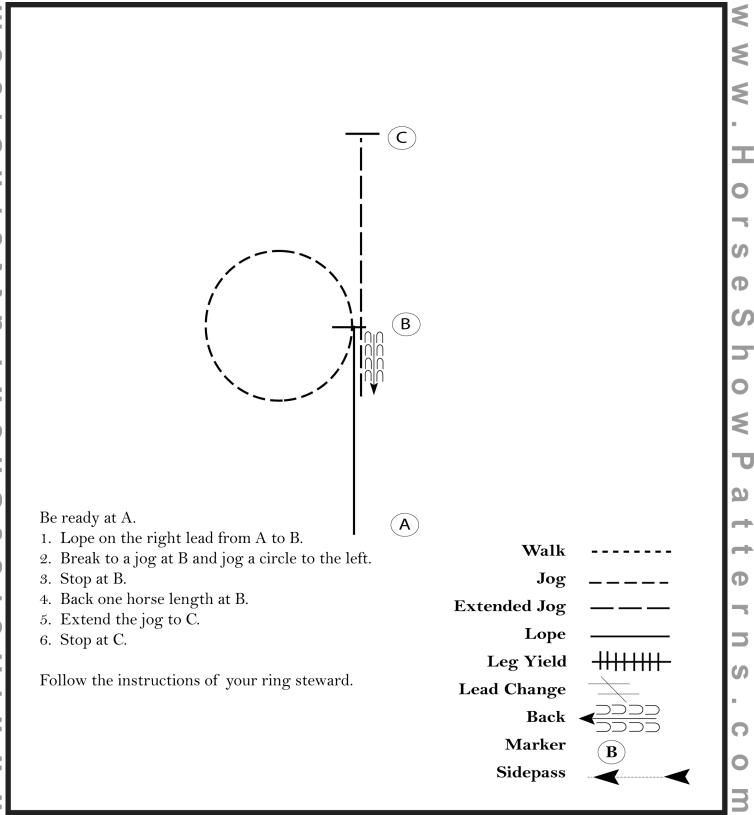


Pattern Provided by:

Swiss Appaloosa ©2019 HorseShowPatterns.com. All Rights Reserved. [HSE/2-20]

#### Youth Novice Horsemanship (18 & Under)

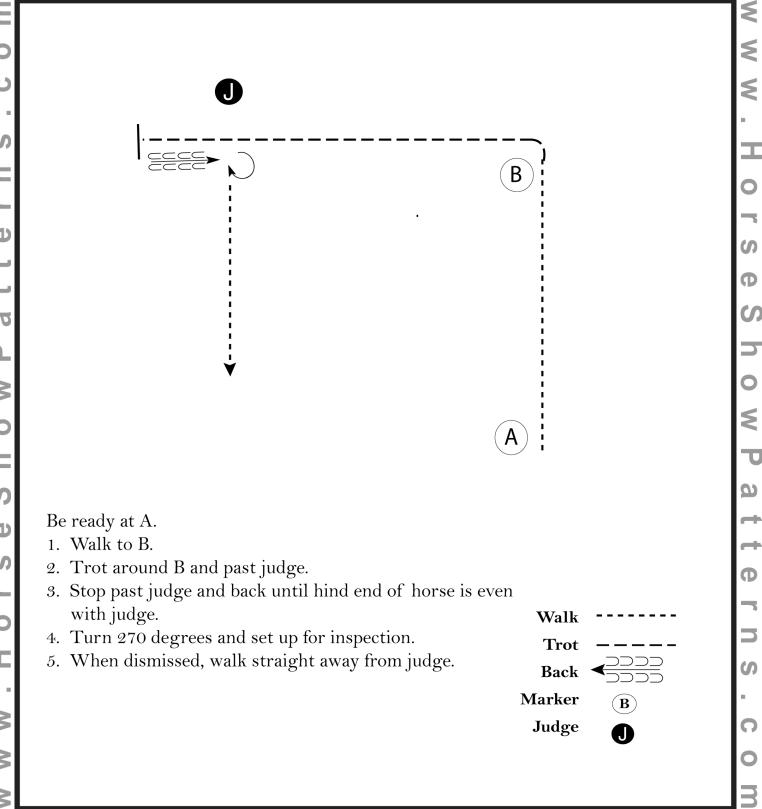
Show Date: 09-05-2019



## Pattern Provided by:

### Youth Novice Showmanship (18 & Under)

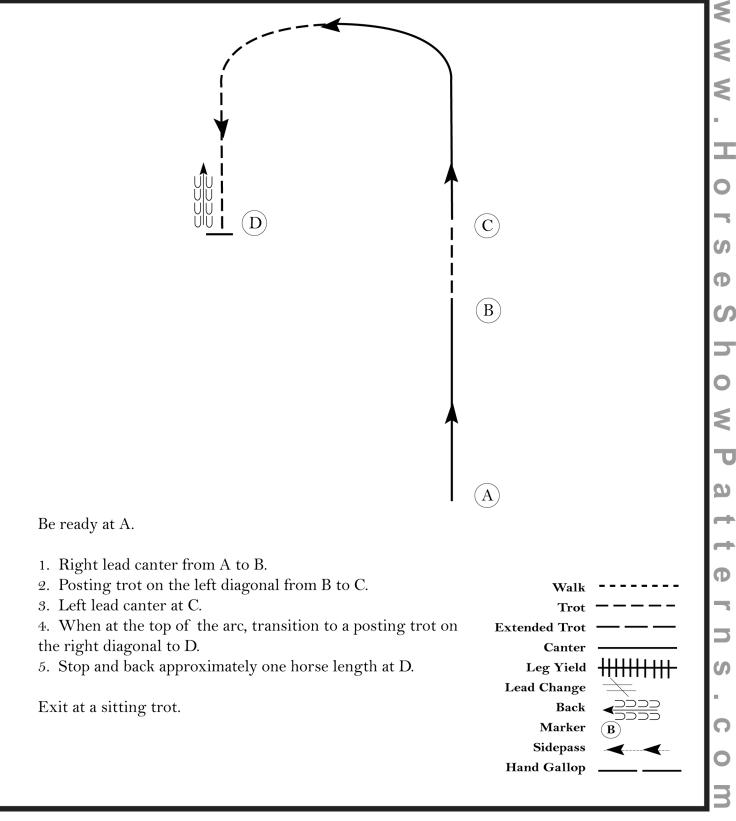
Show Date: 09-05-2019



## Pattern Provided by:

#### Youth Hunt Seat Equitation (18 & Under)

Show Date: 09-05-2019



#### Pattern Provided by:

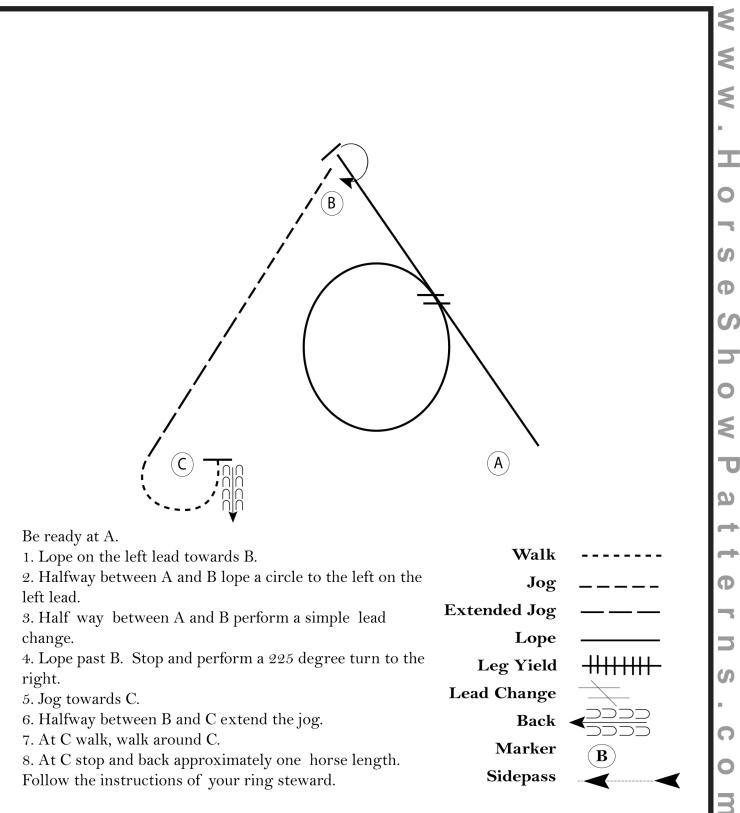
Swiss Appaloosa

©2019 HorseShowPatterns.com. All Rights Reserved.

[HSE/3-20]

#### Youth Horsemanship (18 & Under)

Show Date: 09-05-2019



## Pattern Provided by:

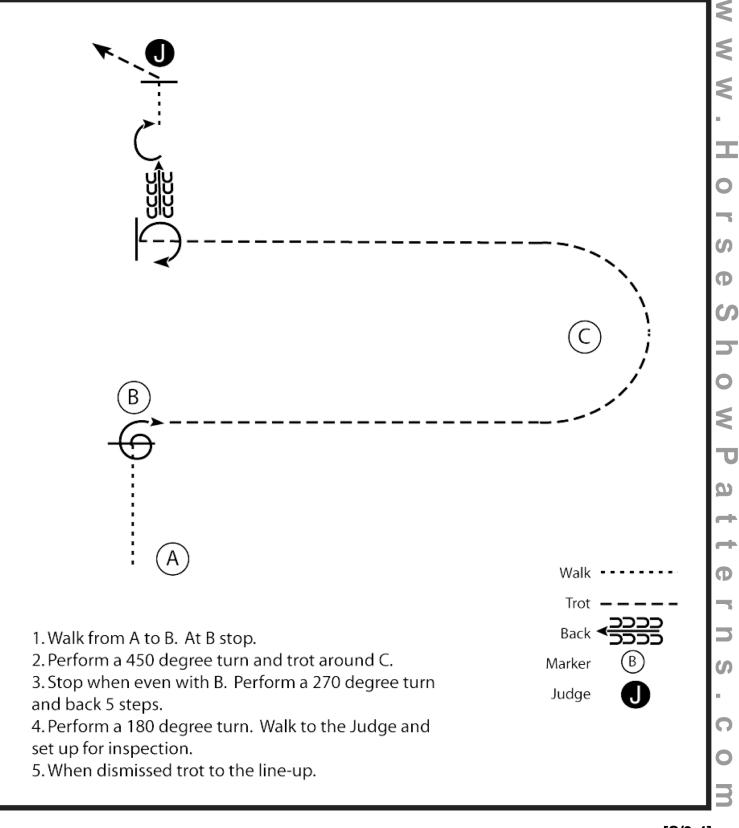
[WH/3-3]

©2019 HorseShowPatterns.com. All Rights Reserved.

Swiss Appaloosa

#### Youth Showmanship (18 & Under)

Show Date: 09-05-2019

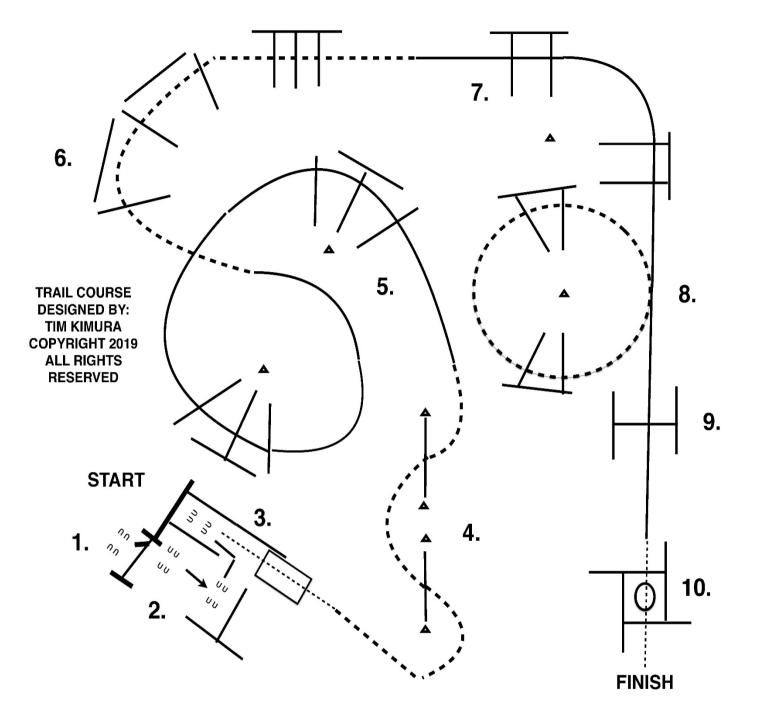


Pattern Provided by:

©2019 HorseShowPatterns.com. All Rights Reserved.

Swiss Appaloosa

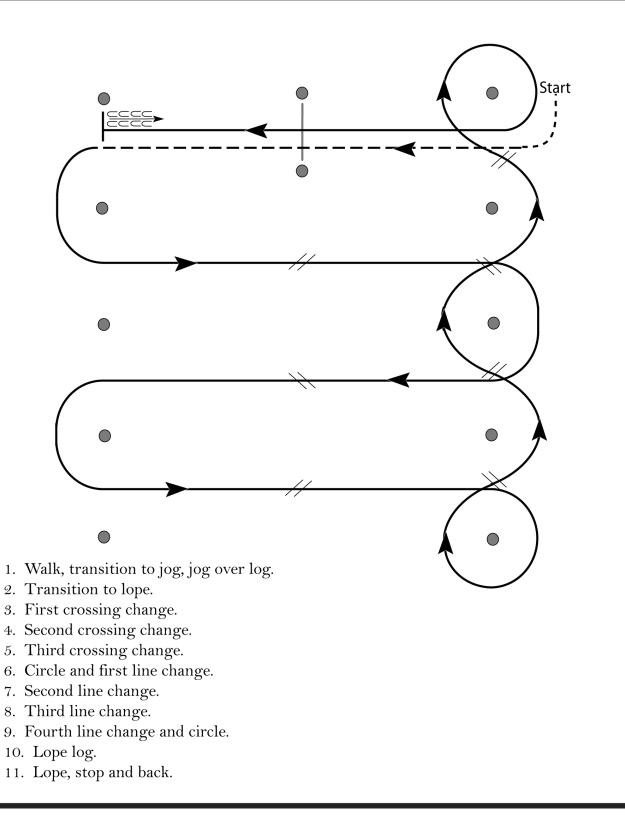
JUNIOR TRAIL YOUTH TRAIL



- 1. ROPE GATE LEFT HAND, OPEN AND RIDE THRU AND CLOSE GATE.
- 2. SIDE PASS LEFT.
- 3. BACK THRU POLES, WALK OUT AND WALK OVER BRIDGE.
- 4. JOG THRU SERPENTINE, JOG OVER POLES.
- 5. LOPE OVER POLES (LEFT LEAD).
- 6. BREAK TO THE JOG, JOG OVER POLES
- 7. LOPE OVER POLES (RIGHT LEAD).
- 8. BREAK TO THE JOG, JOG OVER POLES.
- 9. LOPE OVER POLE (RIGHT LEAD).
- 10. STOP OR BREAK TO THE WALK, WALK OVER POLE AND WALK INTO BOX, EXECUTE A 360 TURN EITHER WAY WALK OUT BOX, WALK OVER POLE.

#### Youth Western Riding (18 & Under)

Show Date: 09-05-2019



## Swiss Appaloosa

©2019 HorseShowPatterns.com. All Rights Reserved.

[WR/OP-2]

<

5

Ś

Т

3

ወ

S

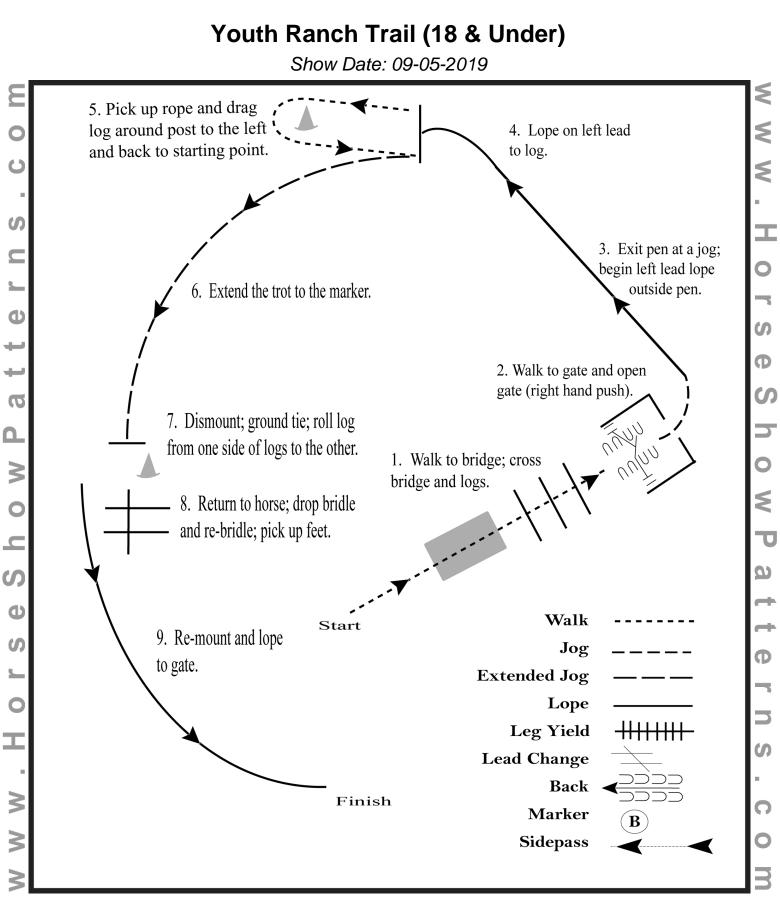
5

U

0

Φ

S

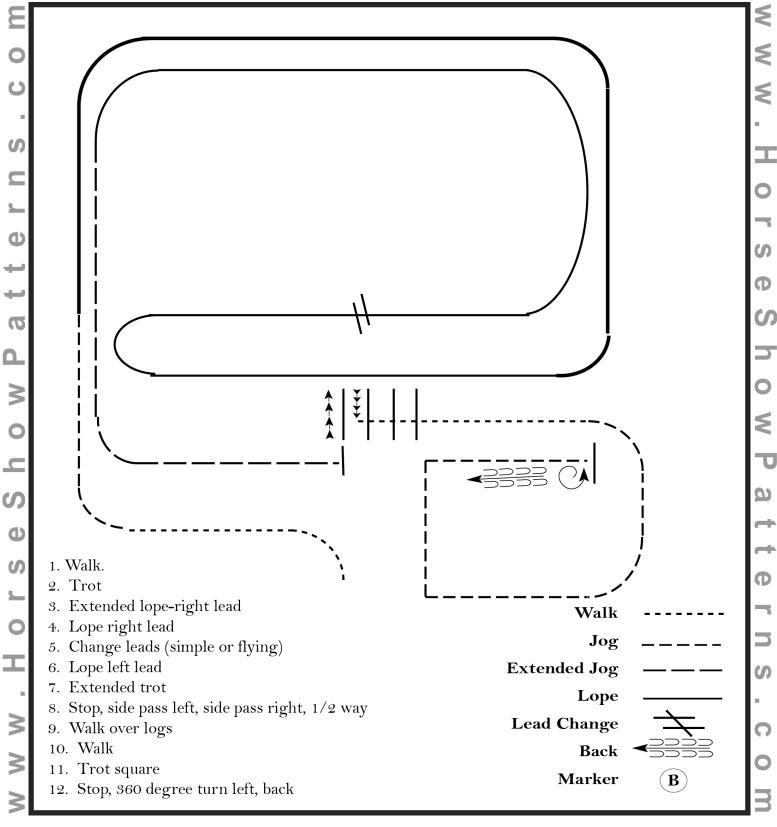


#### Pattern Provided by:

## Swiss Appaloosa

#### Youth Ranch Riding (18 & Under)

Show Date: 09-05-2019



Pattern Provided by:

#### Swiss Appaloosa ©2019 HorseShowPatterns.com. All Rights Reserved.

[RR/5]

#### Youth Reining (18 & Under)

Show Date: 09-05-2019

## **REINING PATTERN 9** $\boxtimes$ X FINISH $\mathbf{X}$ $\mathbf{X}$ $\mathbf{X}$ $\boxtimes$ START

- I. Run past the center marker and do a sliding stop. Back up to the center of the arena or at least ten feet (three meters). Hesitate.
- 2. Complete four spins to the right. Hesitate.
- 3. Complete four and one-quarter spins to the left so that horse is facing the left wall or fence. Hesitate.
- 4. Beginning on the left lead, complete three circles to the left: the first circle small and slow; the next two circles large and fast. Change leads at the center of the arena.
- 5. Complete three circles to the right: the first circle small and slow; the next two circles large and fast. Change leads at the center of the arena.
- 6. Begin a large circle to the left but do not close this circle. Run up the right side of the arena past the center marker and do a right rollback at least twenty feet (six meters) from the wall or fence-no hesitation.
- 7. Continue back around the previous circle but do not close this circle. Bun up the left side of the arena past the center marker and do a left rollback at least twenty feet (six meters) from the wall or fence-no hesitation.
- 8. Continue back around previous circle but do not close this circle. Run up right side of the arena past the center marker and do a sliding stop at least twenty feet (six meters) from the wall or fence. Hesitate to demonstrate completion of the pattern.

**Pattern Provided by:** Swiss Appaloosa

©2019 HorseShowPatterns.com. All Rights Reserved.

[R/AQHAP-9]

5

Ξ

0

0

S

Φ

المعار

G

۵.

>

0

5

Ð

ເກ

0

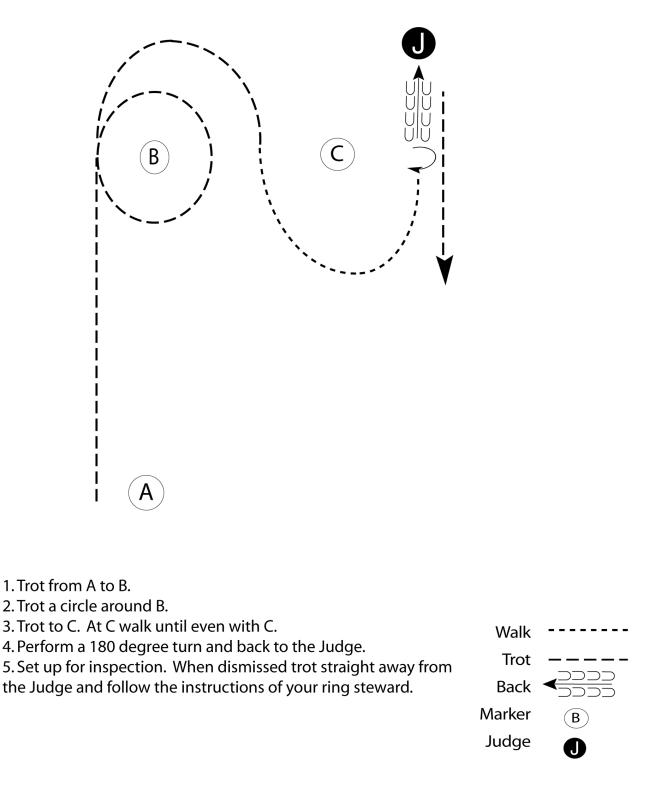
Т

>

>

#### Youth English Showmanship (18 & Under)

Show Date: 09-05-2019



[S/3-17]

<

Ś

Т

3

ወ

ഗ

5

ወ

S

## Pattern Provided by:

Swiss Appaloosa

#### Youth Bareback Horsemanship (18 & Under)

Show Date: 09-05-2019

C

ເກ

**\_\_\_** 

Ð

----

----

g

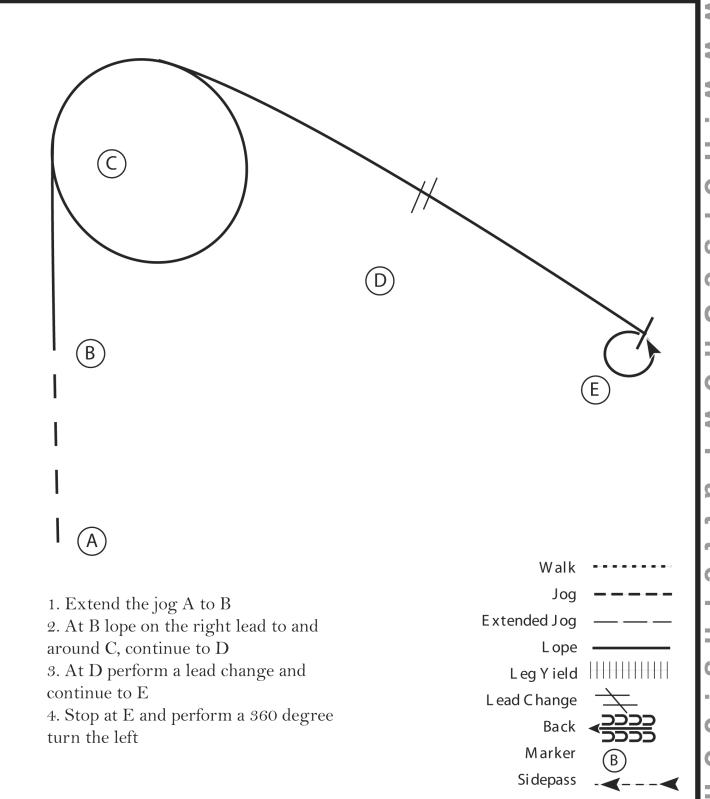
Show P

Φ

ທ

л О

M . W

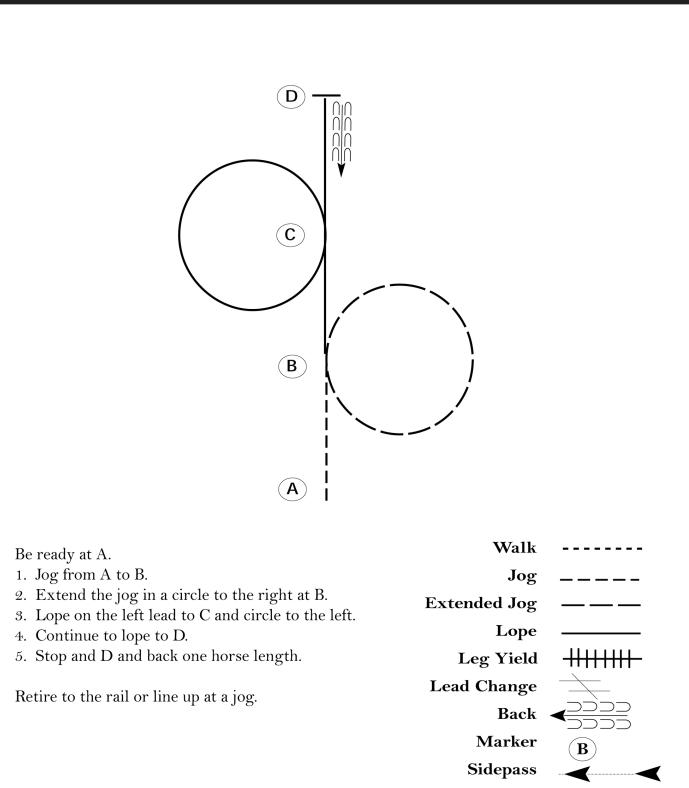


## Pattern Provided by:

[WH/2-15]

#### Non-pro Novice Horsemanship

Show Date: 09-05-2019



U

ທ

Φ

seShowPatt

л 0

M . W

[WH/2-24]

<

5

Т

3

ወ

S

Ś

U

0

D

S

## Pattern Provided by:

Swiss Appaloosa

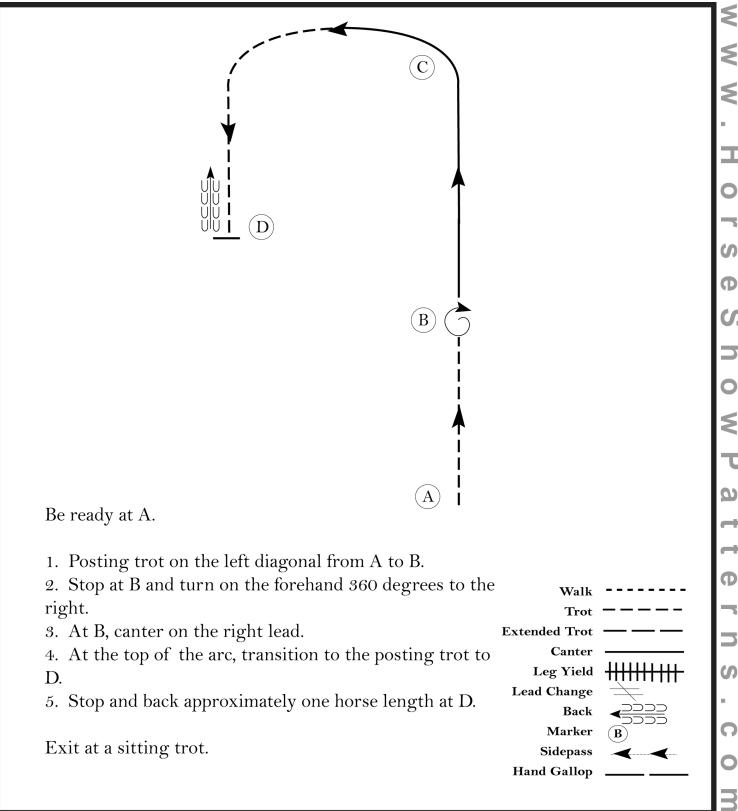
#### **Non-pro Novice Showmanship** Show Date: 09-05-2019 < 5 5 B ທ Т orseShowPattern Ο 5 D ഗ 5 U 9 Α Walk D Trot 1. Walk from A to the Judge. Back < 2. Perform a180 degree turn. Stop and set up for н . Х B Marker inspection. 5 3. When dismissed perform a 180 degree turn. Judge 4. Trot to B. 5. Stop and perform a 270 degree turn. ດ > 6. Trot to C and stop. Wait for instructions from the ring steward.

#### Pattern Provided by:

Swiss Appaloosa

#### **Non-pro Novice Hunt Seat Equitation**

Show Date: 09-05-2019



Pattern Provided by:

©2019 HorseShowPatterns.com. All Rights Reserved.

Swiss Appaloosa

#### **Non-pro Novice Reining**

Show Date: 09-05-2019

**REINING PATTERN 2** 

Ξ

0

0

S

Φ

المعار

G

۵.

>

0

5

Φ

ເກ

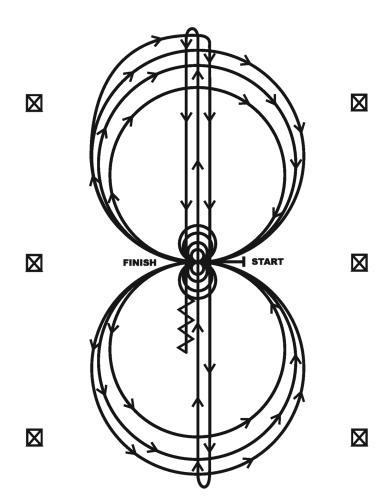
0

Т

>

>

>



Horses may walk or jog to the center of arena. Horses must walk or stop prior to starting pattern. Beginning at the center of the arena facing the left wall or fence.

- Beginning on the right lead, complete three circles to the right: the first circle small and slow; the next two circles large and fast. Change leads at the center of the arena.
- 2. Complete three circles to the left: the first circle small and slow; the next two circles large and fast. Change leads at the center of the arena.
- Continue around previous circle to the right. At the top of the circle, run down the middle to the far end of the arena past the end marker and do a right rollback—no hesitation.
- 4. Run up the middle to the opposite end of the arena past the end marker and do a left rollback—no hesitation.
- 5. Run past the center marker and do a sliding stop. Back up to the center of the arena or at least ten feet (three meters). Hesitate.
- 6. Complete four spins to the right. Hesitate.
- 7. Complete four spins to the left. Hesitate to demonstrate the completion of the pattern.

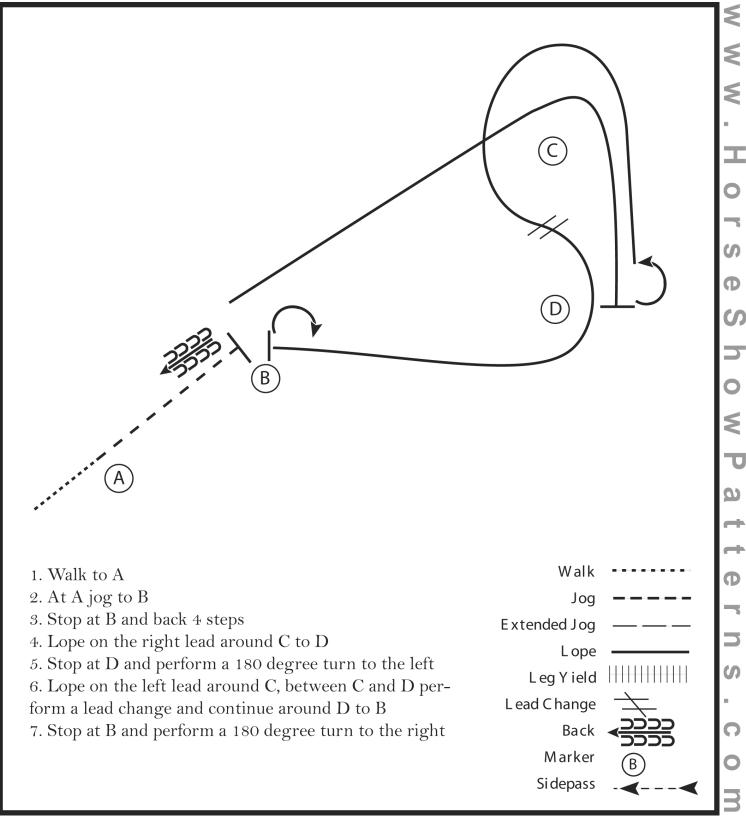
Pattern Provided by: Swiss Appaloosa

©2019 HorseShowPatterns.com. All Rights Reserved.

#### [R/AQHAP-2]

#### Non-pro Horsemanship

Show Date: 09-05-2019



## Pattern Provided by:

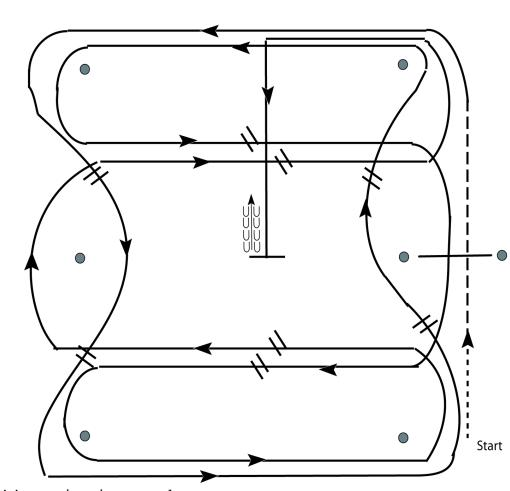
[WH/3-9]

©2019 HorseShowPatterns.com. All Rights Reserved.

Swiss Appaloosa

#### **Non-pro Western Riding**

Show Date: 09-05-2019



- 1. Walk, transition to jog, jog over log.
- 2. Transition to the lope, on the left lead.
- 3. First line change.

U

ທ

L L

Ð

a t t

seShowP

**\_** 

С

Т

3

3

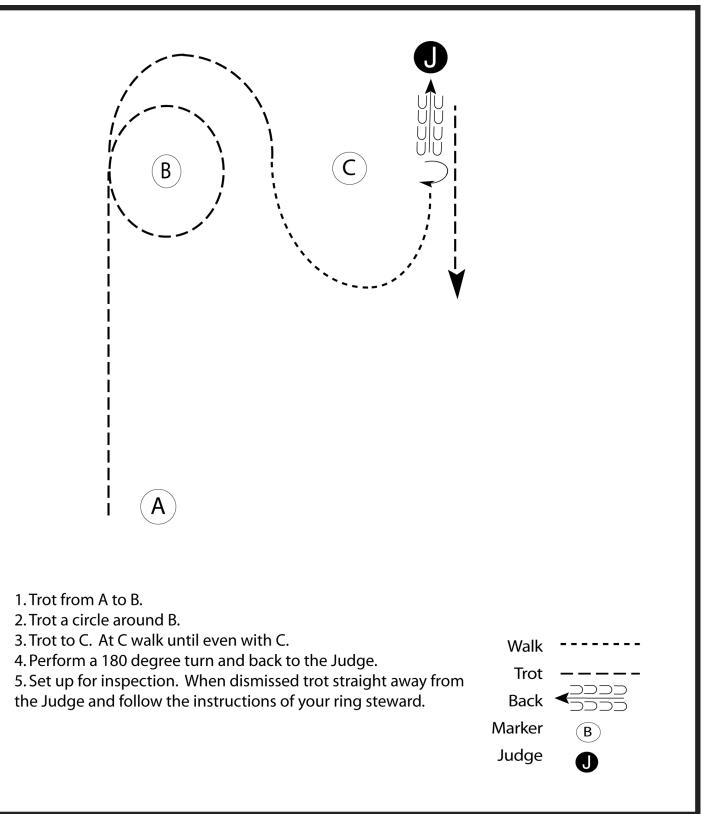
- 4. Second line change.
- 5. Third line change.
- 6. Fourth line change.
- 7. First crossing change.
- 8. Lope over the log.
- 9. Second crossing change.
- 10. Third crossing change.
- 11. Fourth crossing change.
- 12. Lope, stop and back.

## Swiss Appaloosa

[WR/OP-5]

#### Non-Pro Showmanship

Show Date: 09-05-2019



<

Ś

Т

3

ወ

ഗ

5

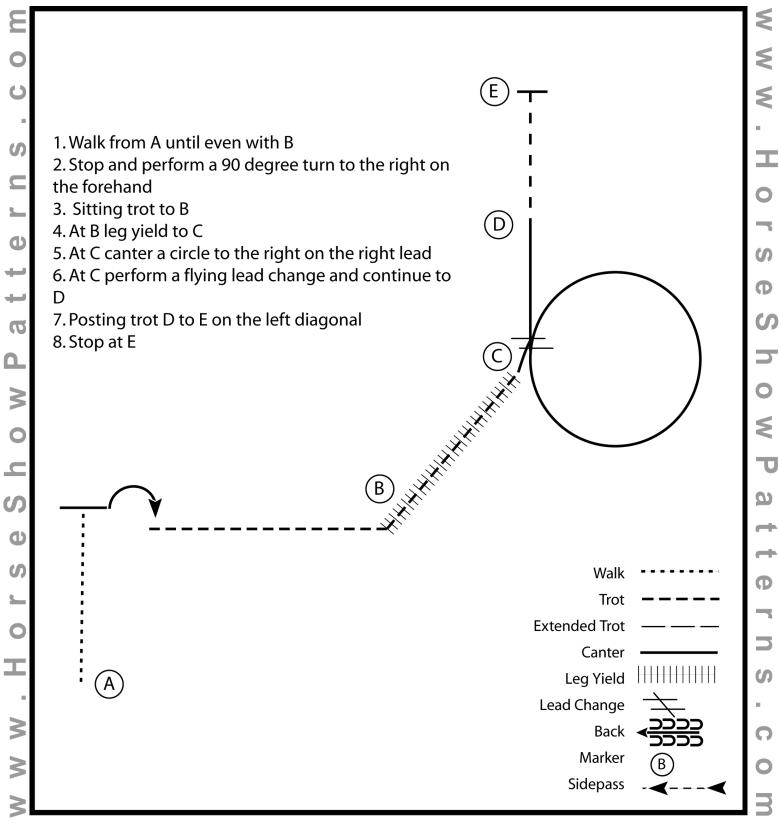
ወ

S

Swiss Appaloosa

#### **Non-pro Hunt Seat Equitation**

Show Date: 09-05-2019



#### Swiss Appaloosa ©2019 HorseShowPatterns.com. All Rights Reserved.

#### **Non-pro Ranch Trail**

Show Date: 09-05-2019

ທ

**L** 

U

-

-

ŋ

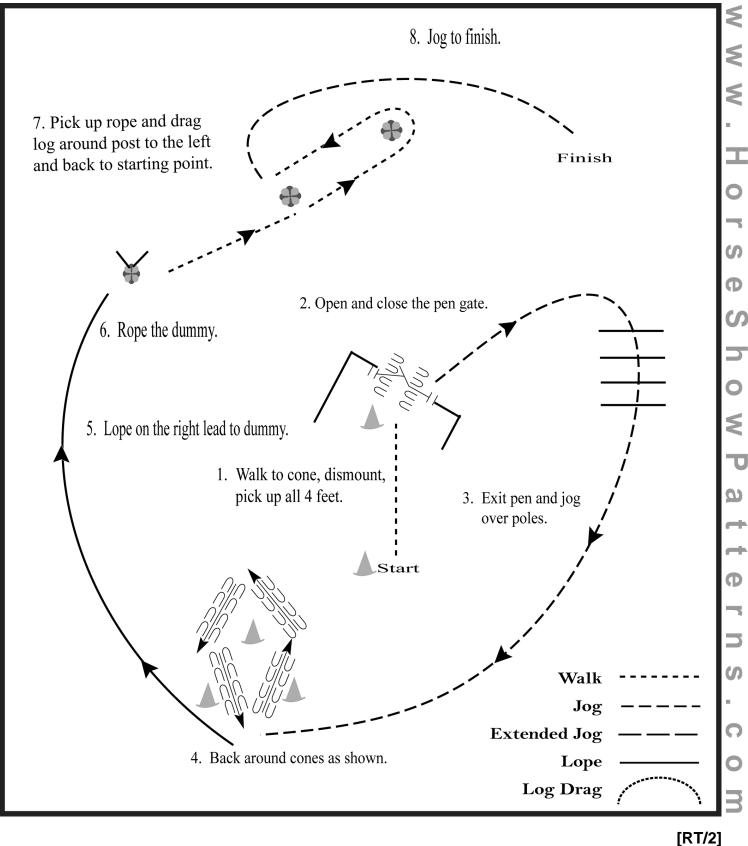
۵.

S h o w

Φ

ເກ

w w . H o r

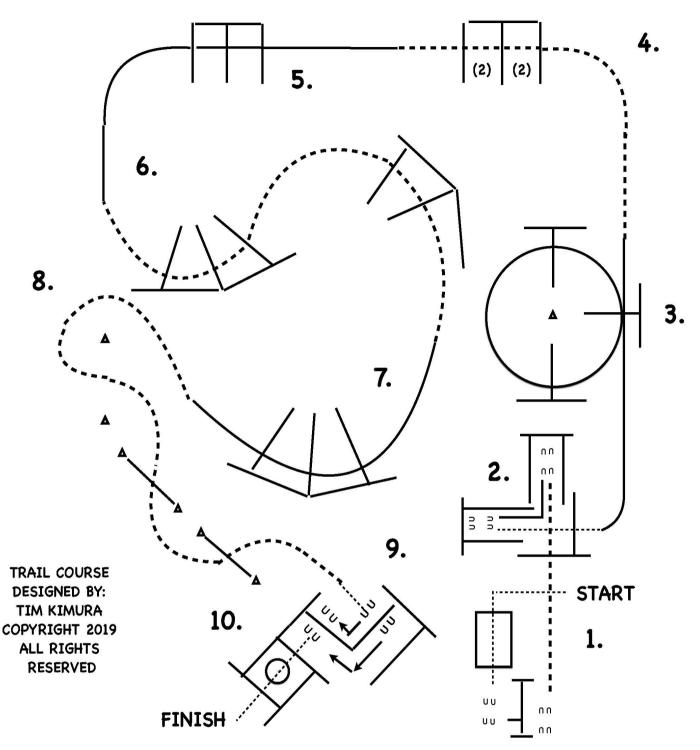


## Pattern Provided by:

## Swiss Appaloosa

NOVICE NON PRO TRAIL

#### 2019 APPALOOSA EUROPEAN CHAMPIONSHIP HORSE SHOW




- 1. WALK OVER BRIDGE AND UP TO GATE. LEFT HAND OPEN, WALK OVER POLE, CLOSE GATE.
- 2. JOG OVER POLE, JOG INTO CHUTE. BACK THRU "L", WALK OUT OVER POLE.
- 3. LOPE OVER POLES (LEFT LEAD).
- 4. BREAK TO THE JOG, JOG OVER POLES.
- 5. LOPE OVER POLES (LEFT LEAD).
- 6. BREAK TO THE JOG, JOG OVER POLES.

- 7. LOPE OVER POLES (RIGHT LEAD).
- 8. BREAK TO THE JOG, JOG THRU SERPENTINE, JOG OVER POLES.
- 9. STOP OR BREAK TO THE WALK, WALK FRONT FEET OVER POLE SIDE PASS AROUND CORNER TO THE RIGHT. WALK OFF POLE.
- 10. WALK INTO BOX, EXECUTE A 360 TURN EITHER WAY, WALK OUT BOX, WALK OVER POLE.

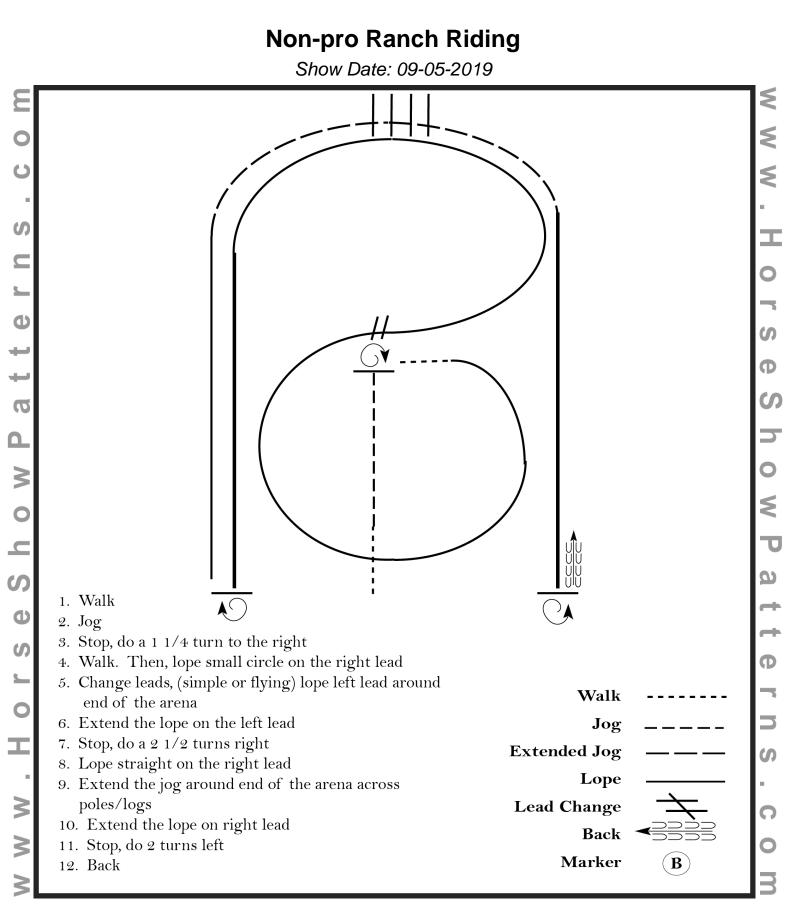
NOVICE NON PRO TRAIL

#### 2019 APPALOOSA EUROPEAN CHAMPIONSHIP HORSE SHOW



- 1. WALK OVER BRIDGE AND UP TO GATE. LEFT HAND OPEN, WALK OVER POLE, CLOSE GATE.
- 2. JOG OVER POLE, JOG INTO CHUTE. BACK THRU "L", WALK OUT OVER POLE.
- 3. LOPE OVER POLES (LEFT LEAD).
- 4. BREAK TO THE JOG, JOG OVER POLES.
- 5. LOPE OVER POLES (LEFT LEAD).
- 6. BREAK TO THE JOG, JOG OVER POLES.

- 7. LOPE OVER POLES (RIGHT LEAD).
- 8. BREAK TO THE JOG, JOG THRU SERPENTINE, JOG OVER POLES.
- 9. STOP OR BREAK TO THE WALK, WALK FRONT FEET OVER POLE SIDE PASS AROUND CORNER TO THE RIGHT. WALK OFF POLE.
- 10. WALK INTO BOX, EXECUTE A 360 TURN EITHER WAY, WALK OUT BOX, WALK OVER POLE.



#### Pattern Provided by:

©2019 HorseShowPatterns.com. All Rights Reserved.

[RR/6]

#### **Non-pro Reining**

Show Date: 09-05-2019

Ξ

0

S

Φ

G

۵.

>

0

5

Φ

ເກ

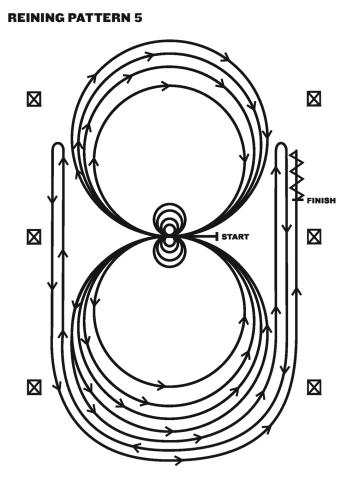
0

Т

>

>

>



Horses may walk or jog to the center of arena. Horses must walk or stop prior to starting pattern. Beginning at the center of the arena facing the left wall or fence.

- Beginning on the left lead, complete three circles to the left: the first two circles large and fast; the third circle small and slow. Stop at the center of the arena. Hesitate.
- 2. Complete four spins to the left. Hesitate.
- Beginning on the right lead, complete three circles to the right: the first two circles large and fast; the third circle small and slow. Stop at the center of the arena. Hesitate.
- 4. Complete four spins to the right. Hesitate.
- 5. Beginning on the left lead, run a large fast circle to the left, change leads at the center of the arena, run a large fast circle to the right, and change leads at the center of the arena. (Figure 8)
- 6. Continue around previous circle to the left but do not close this circle. Run up the right side of the arena past the center marker and do a right rollback at least twenty feet (six meters) from the wall or fence—no hesitation.
- 7. Continue around previous circle but do not close this circle. Run up the left side of the arena past the center marker and do a left rollback at least twenty feet (six meters) from the wall or fence-no hesitation.
- 8. Continue back around previous circle but do not close this circle. Run up the right side of the arena past the center marker and do a sliding stop at least twenty feet (six meters) from the wall or fence. Back up at least ten feet (three meters). Hesitate to demonstrate completion of the pattern.

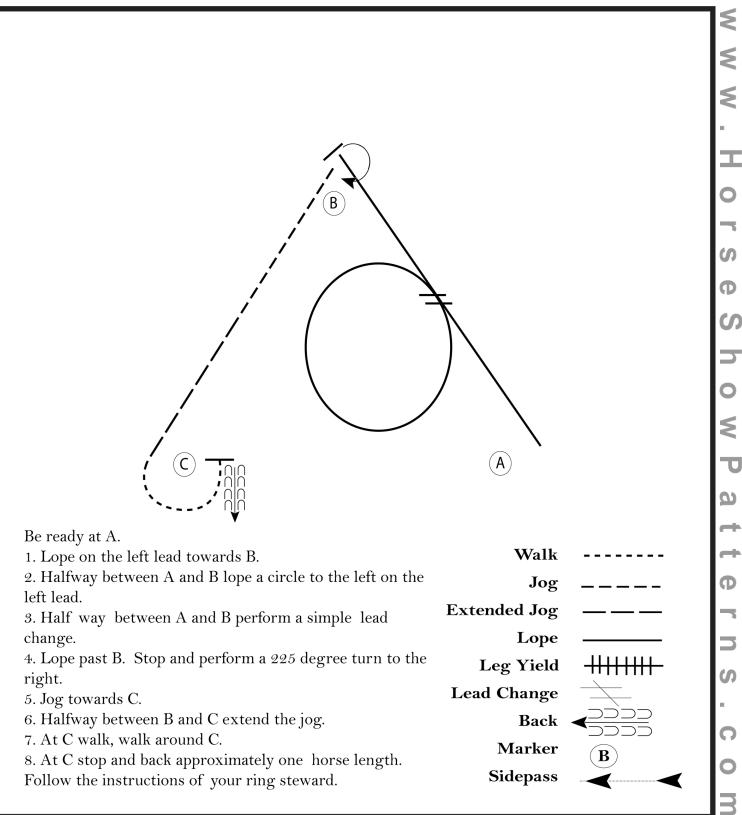
## Pattern Provided by: Swiss Appaloosa

©2019 HorseShowPatterns.com. All Rights Reserved.

[R/AQHAP-5]

#### Non-pro Bareback Horsemanship

Show Date: 09-05-2019



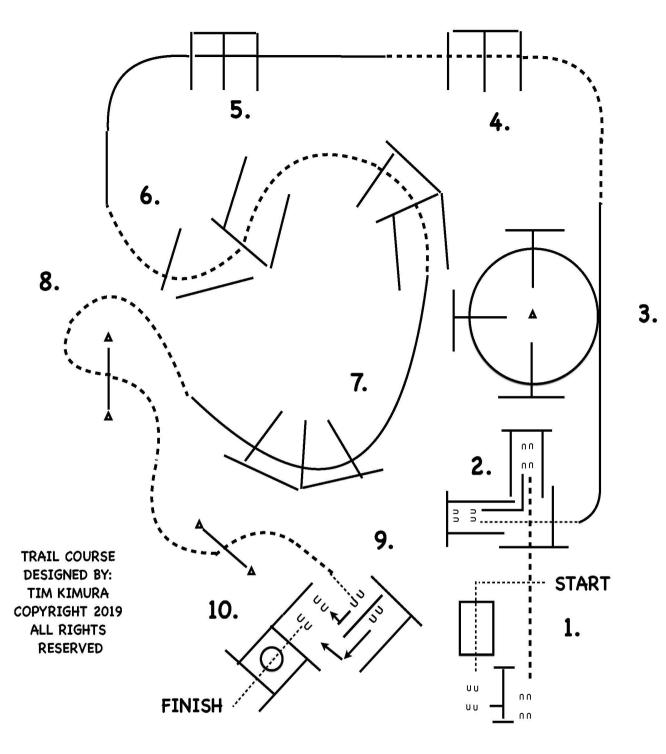
## Pattern Provided by:

[WH/3-3]

©2019 HorseShowPatterns.com. All Rights Reserved.

Swiss Appaloosa

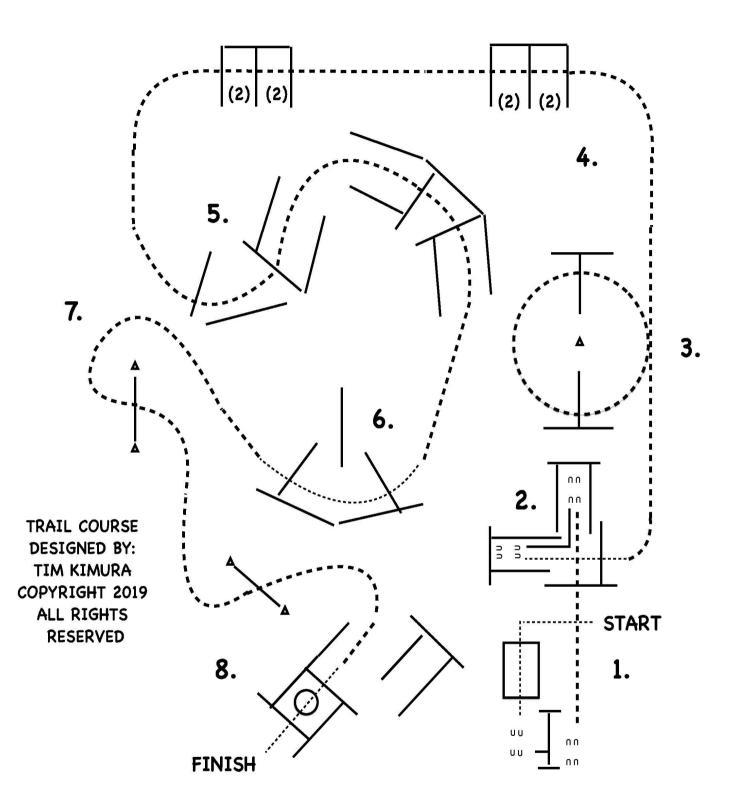
**GREEN TRAIL** 



- 1. WALK OVER BRIDGE AND UP TO GATE. LEFT HAND OPEN GATE, RIDE THRU AND, CLOSE GATE.
- 2. JOG OVER POLE, JOG INTO CHUTE. BACK THRU "L", WALK OUT OVER POLE.
- 3. LOPE OVER POLES (LEFT LEAD).
- 4. BREAK TO THE JOG, JOG OVER POLES.
- 5. LOPE OVER POLES (LEFT LEAD).
- 6. BREAK TO THE JOG, JOG OVER POLES.

- 7. LOPE OVER POLES (RIGHT LEAD).
- 8. BREAK TO THE JOG, JOG THRU SERPENTINE, JOG OVER POLES.
- 9. STOP OR BREAK TO THE WALK, WALK FRONT FEET OVER POLE SIDE PASS AROUND CORNER TO THE RIGHT. WALK FORWARD.
- 10. WALK INTO BOX, EXECUTE A 360 TURN EITHER WAY, WALK OUT BOX, WALK OVER POLE.


## IN HAND TRAIL



- 1. WALK OVER BRIDGE AND UP TO GATE. LEFT HAND OPEN GATE, LEAD THRU AND, CLOSE GATE.
- 2. JOG OVER POLE, JOG INTO CHUTE. BACK THRU "L", WALK OUT OVER POLE.
- 3. JOG OVER POLES, JOG AROUND CONE.
- 4. JOG OVER POLES.
- 5. JOG BETWEEN AND JOG OVER POLES.

- 6. STOP OR BREAK TO THE WALK WALK OVER POLES.
- 7. JOG THRU SERPENTINE, JOG OVER POLES.
- 8. STOP OR BREAK TO THE WALK, WALK INTO BOX, EXECUTE A 360 TURN EITHER WAY, WALK OUT BOX, WALK OVER POLE.

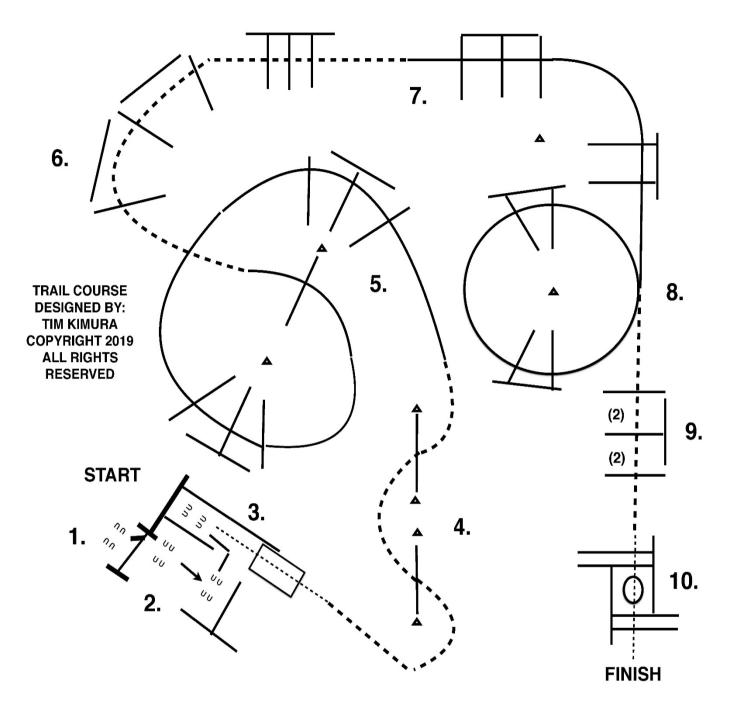
JUNIOR TRAIL YOUTH TRAIL



- 1. ROPE GATE LEFT HAND, OPEN AND RIDE THRU AND CLOSE GATE.
- 2. SIDE PASS LEFT.
- 3. BACK THRU POLES, WALK OUT AND WALK OVER BRIDGE.
- 4. JOG THRU SERPENTINE, JOG OVER POLES.
- 5. LOPE OVER POLES (LEFT LEAD).
- 6. BREAK TO THE JOG, JOG OVER POLES
- 7. LOPE OVER POLES (RIGHT LEAD).
- 8. BREAK TO THE JOG, JOG OVER POLES.
- 9. LOPE OVER POLE (RIGHT LEAD).
- 10. STOP OR BREAK TO THE WALK, WALK OVER POLE AND WALK INTO BOX, EXECUTE A 360 TURN EITHER WAY WALK OUT BOX, WALK OVER POLE.

## SENIOR TRAIL

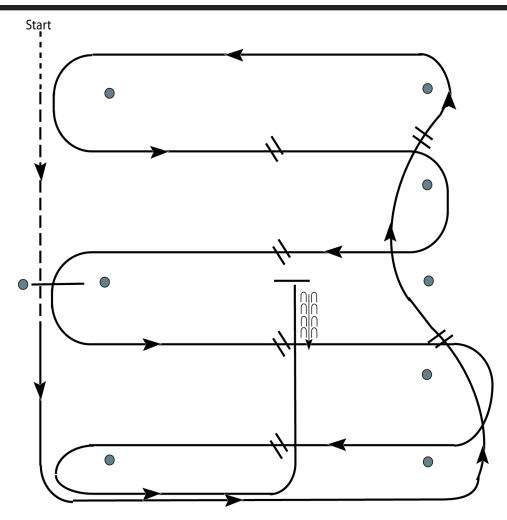
## 2019 APPALOOSA EUROPEAN CHAMPIONSHIP HORSE SHOW



- 1. ROPE GATE LEFT HAND OPEN WALK OVER POLE AND CLOSE GATE.
- 2. SIDE PASS LEFT.
- 3. BACK THRU POLES, WALK OUT AND WALK OVER BRIDGE.
- 4. JOG THRU SERPENTINE, JOG OVER POLES.
- 5. LOPE OVER POLES (LEFT LEAD).
- 6. BREAK TO THE JOG, JOG OVER POLES
- 7. LOPE OVER POLES (RIGHT LEAD).
- 8. LOPE OVER POLES (RIGHT LEAD).
- 9. BREAK TO THE JOG, JOG OVER POLES.
- 10. STOP OR BREAK TO THE WALK, WALK OVER POLES AND WALK INFO BOX, EXECUTE A 360 TURN EITHER WAY WALK OUT BOX, WALK OVER POLES.

#### **Green Western Riding**

Show Date: 09-05-2019



- 1. Walk at least 15' & jog over log.
- 2. Transition to left lead and lope around end.
- 3. First line change.

0

erns

seShowPatt

w.Hor

>

- 4. Second line change. Lope around end of arena
- 5. First crossing change.
- 6. Second crossing change.
- 7. Lope over log.
- 8. Third crossing change.
- 9. Fourth crossing change.
- 10. Lope up the center, stop and back.

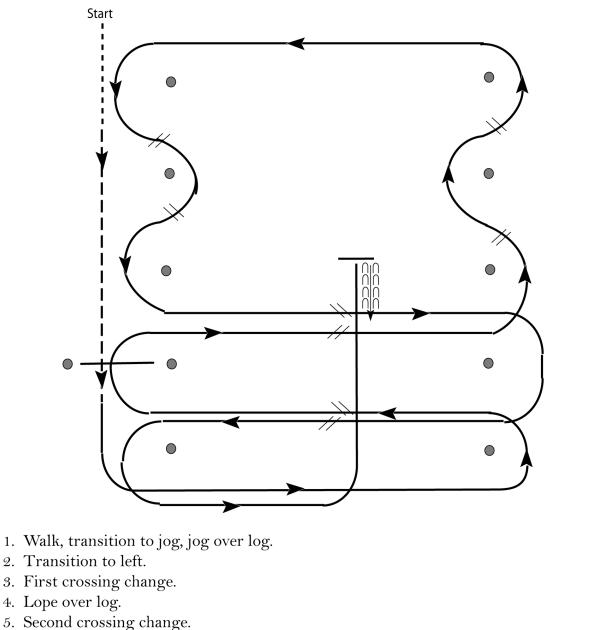
## Pattern Provided by:



#### [WR/GP-1]

#### **Open Western Riding**

Show Date: 09-05-2019



- 6. First line change.
- 7. Second line change.
- 8. Third line change.
- 9. Fourth line change.
- 10. Third crossing change.
- 11. Fourth crossing change.
- 12. Lope up the center, stop and back.

## Pattern Provided by:

<

5

Ś

Т

3

ወ

S

Ś

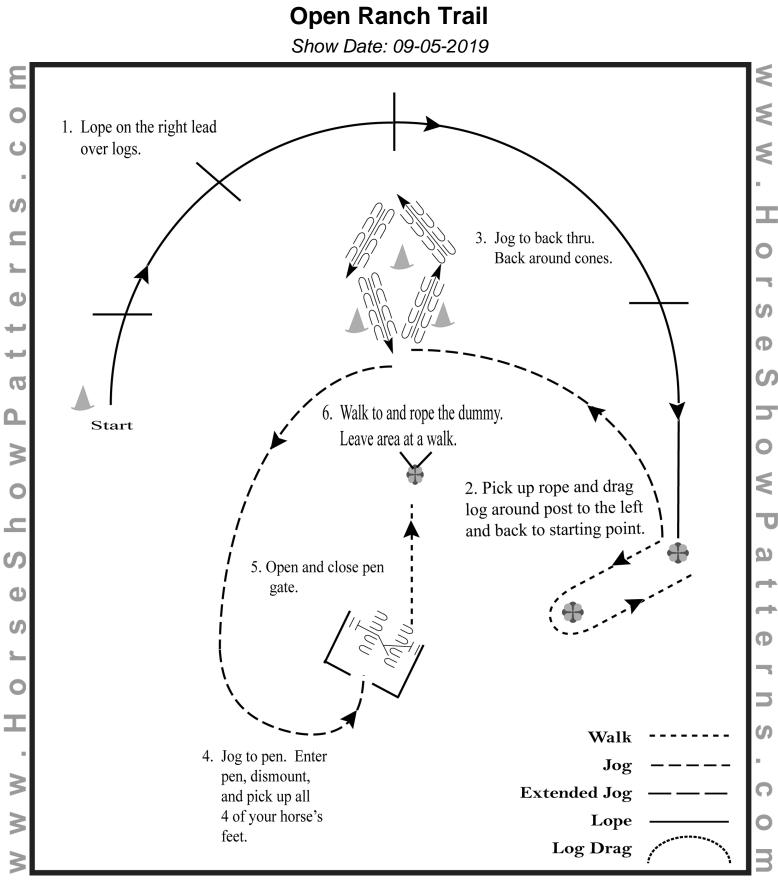
U

0

Φ

S

[WR/OP-3]



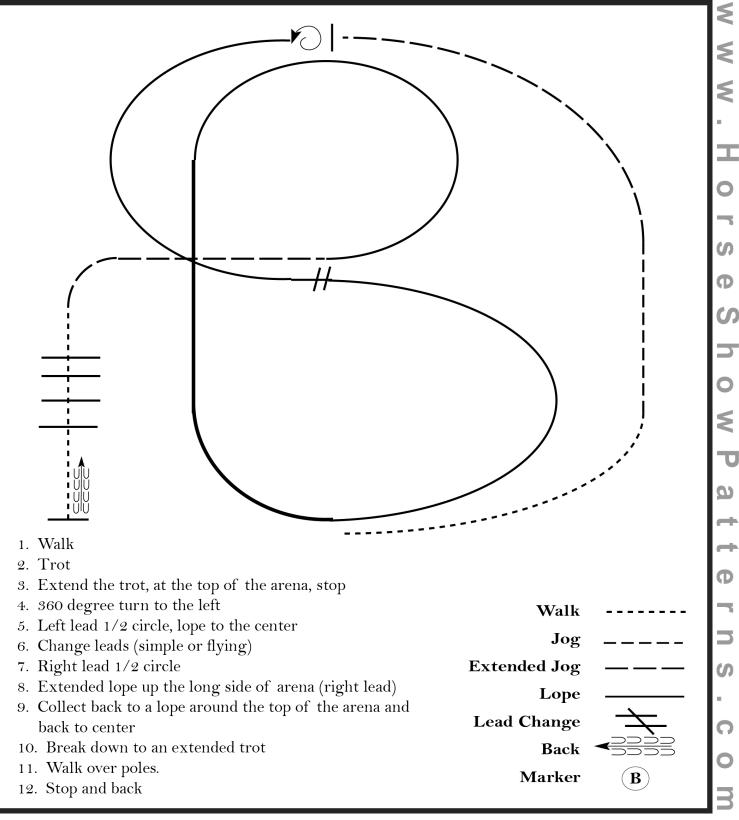
#### Pattern Provided by:

# Swiss Appaloosa

[RT/1]

#### **Open Junior Ranch Riding**

Show Date: 09-05-2019

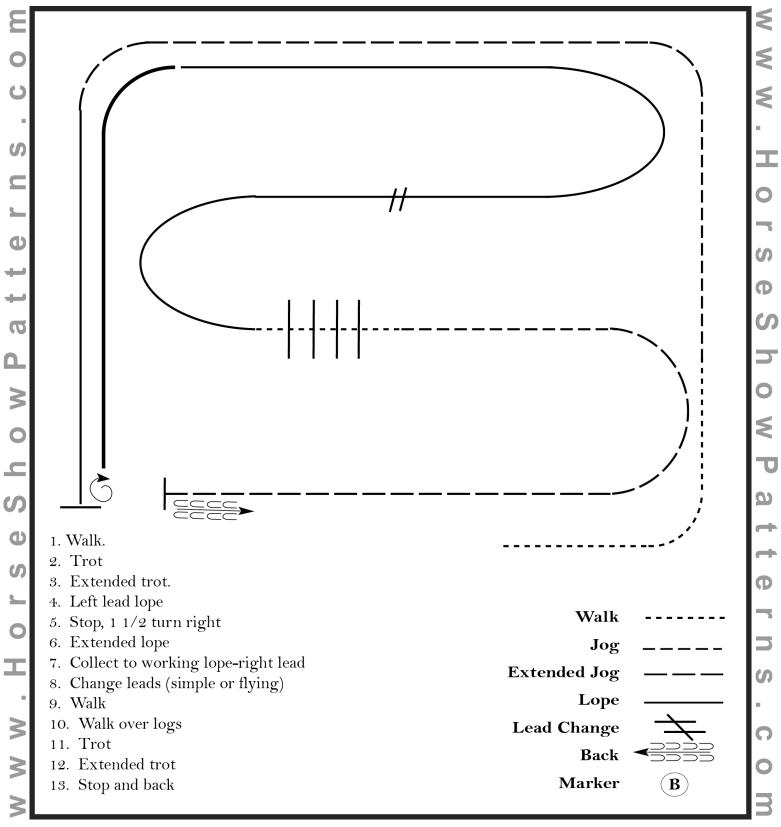


Swiss Appaloosa

[RR/1]

#### **Open Senior Ranch Riding**

Show Date: 09-05-2019



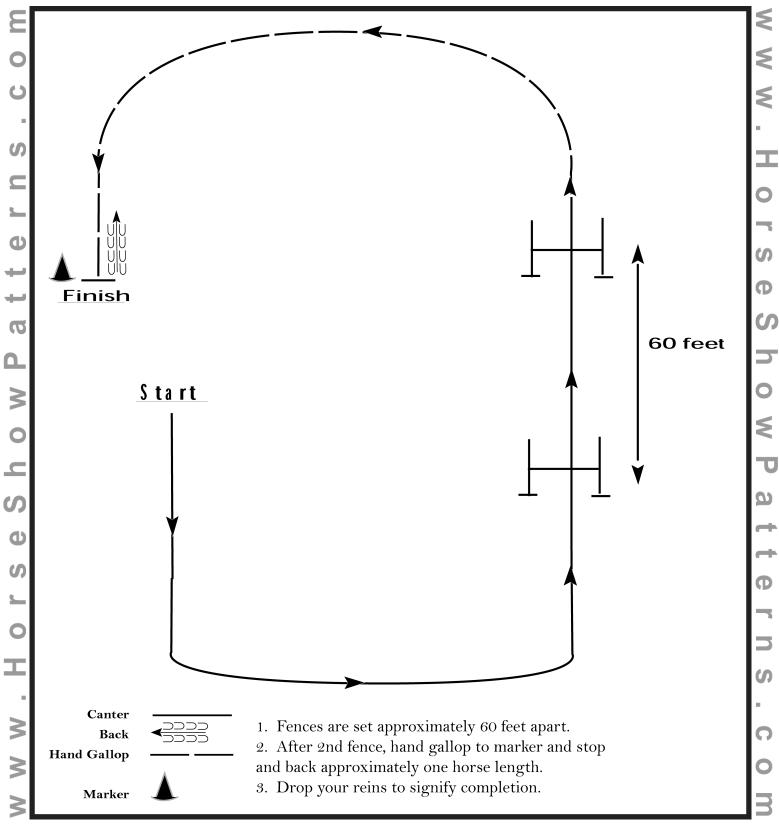
### Pattern Provided by:

# Swiss Appaloosa

[RR/2]

#### **Open Hunter Hack**

Show Date: 09-05-2019



### Pattern Provided by:

©2019 HorseShowPatterns.com. All Rights Reserved.

Swiss Appaloosa

#### **Open Junior Reining**

Show Date: 09-05-2019

**REINING PATTERN 10** 

Ξ

0

0

S

Φ

G

۵.

>

0

5

Ð

ເກ

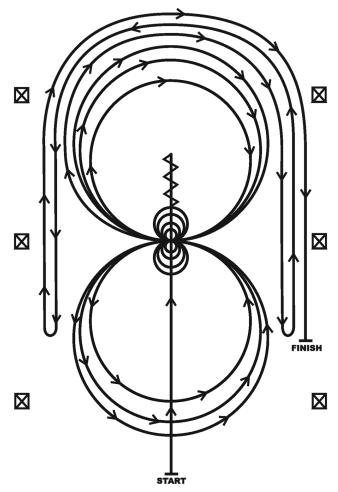
0

Т

>

>

>



- I. Run past the center marker and do a sliding stop. Back up to the center of the arena or at least ten feet (three meters). Hesitate.
- 2. Complete four spins to the right. Hesitate.
- 3. Complete four and one-quarter spins to the left so that the horse is facing the left wall or fence. Hesitate.
- 4. Beginning on the right lead, complete three circles to the right: the first two circles large and fast, the third circle small and slow. Change leads at the center of the arena.
- 5. Complete three circles to the left: the first circle small and slow, the next two circles large and fast. Change leads at the center of the arena.
- 6. Begin a large circle to the right but do not close this circle. Run down the right side of the arena past the center marker and do a left rollback at least twenty feet (six meters) from the wall or fence—no hesitation.
- 7. Continue back around the previous circle but do not close this circle. Run down the left side of the arena past the center and do a right rollback at least twenty feet (six meters) from the wall or fence—no hesitation.
- 8. Continue back around previous circle but do not close this circle. Run down the right side of the arena past the center marker and do a sliding stop at least twenty feet (six meters) from the wall or fence. Hesitate to demonstrate completion of the pattern.

## Pattern Provided by: Swiss Appaloosa

©2019 HorseShowPatterns.com. All Rights Reserved.

#### [R/AQHAP-10]

#### **Open Senior Reining**

Show Date: 09-05-2019

**REINING PATTERN (** 

Ξ

0

0

S

Φ

المعار

G

۵.

>

0

5

Φ

ເກ

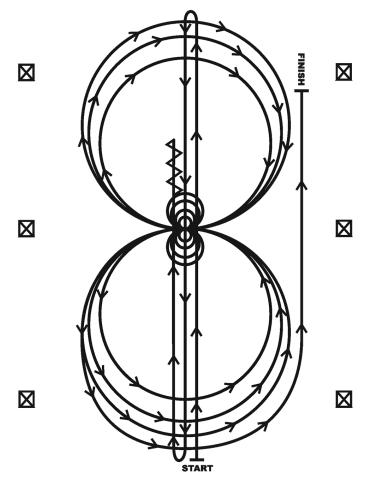
0

Т

>

>

>



- Run at speed to the far end of the arena past the endmarker and do a left rollback—no hesitation.
- 2. Run to the opposite end of the arena past the end markerand do a right rollback—no hesitation.
- 3. Run past the center marker and do a sliding stop. Back up to center of the arena or at least ten feet (three meters). Hesitate.
- 4. Complete four spins to the right. Hesitate.
- 5. Complete four and one-quarter spins to the left so that horse is facing left wall or fence. Hesitate.
- 6. Beginning on the left lead, complete three circles to the left: the first circle large and fast; the second circle small and slow; the third circle large and fast. Change leads at the center of the arena.
- 7. Complete three circles to the right: the first circle large and fast; the second circle small and slow; the third circle large and fast. Change leads at the center of the arena.
- 8. Begin a large circle to the left but do not close this circle. Run straight up the right side of the arena past the center marker and do a sliding stop at least twenty feet (six meters) from wall or fence. Hesitate to demonstrate the completion of the pattern.

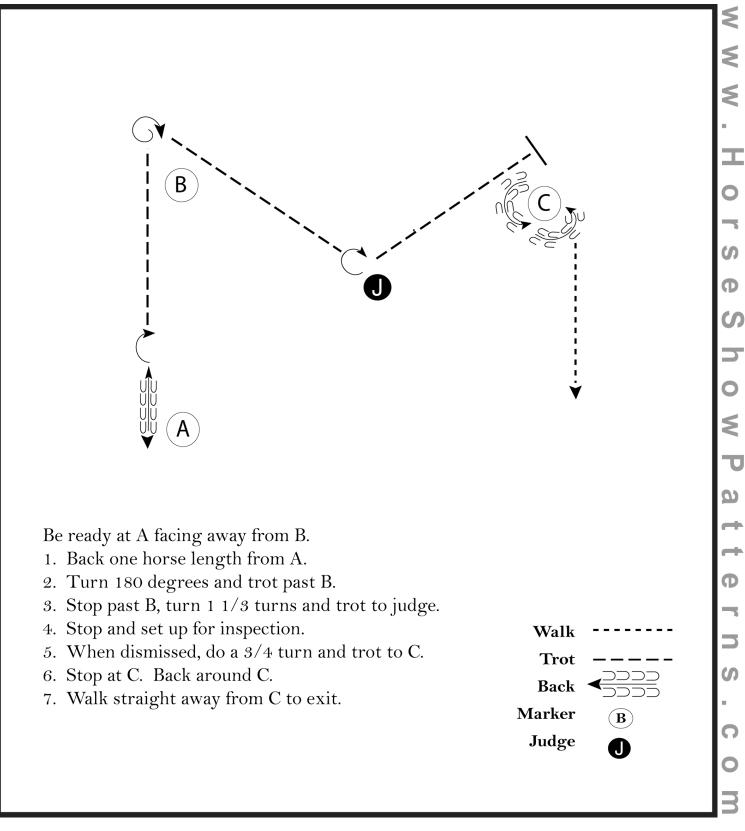
# Pattern Provided by: Swiss Appaloosa

©2019 HorseShowPatterns.com. All Rights Reserved.

[R/AQHAP-1]

#### Jackpot Showmanship

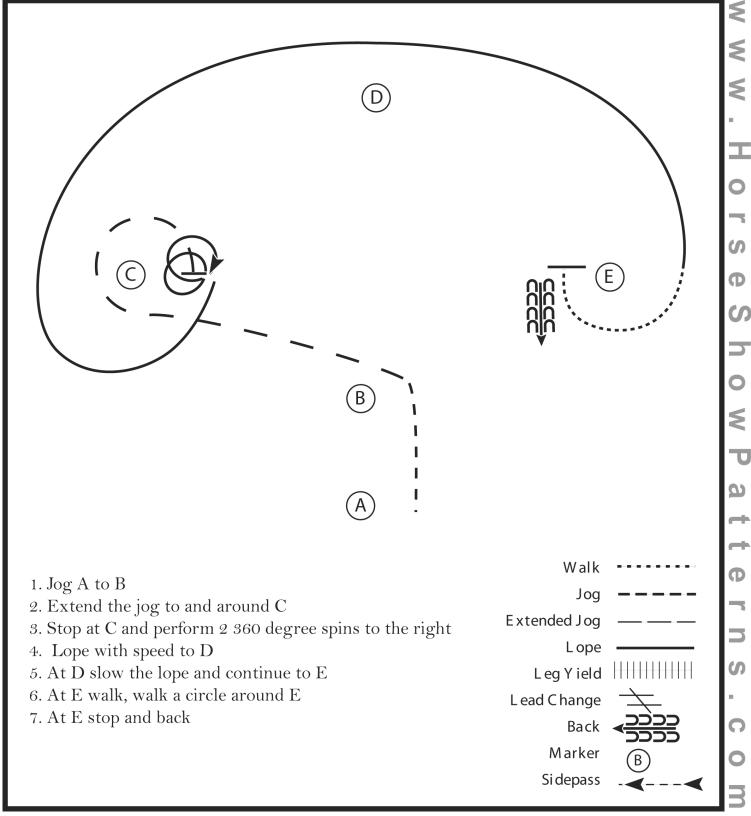
Show Date: 09-05-2019



### Pattern Provided by:

#### Jackpot Horsemanship

Show Date: 09-05-2019



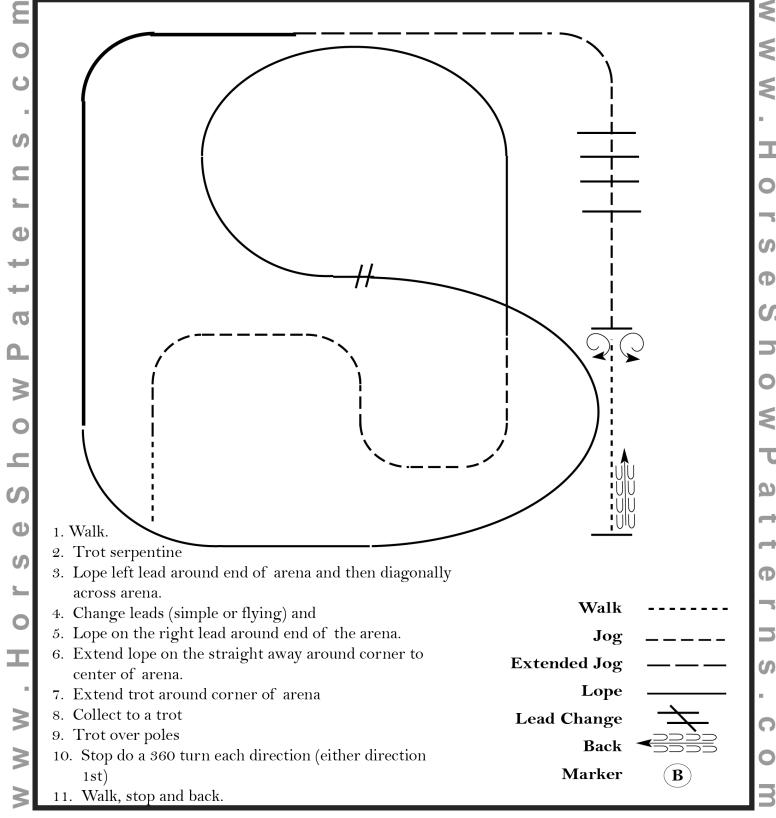
### Pattern Provided by:

Swiss Appaloosa

[WH/3-2]

#### **Jackpot Ranch Riding**

Show Date: 09-05-2019



Pattern Provided by:

©2019 HorseShowPatterns.com. All Rights Reserved.

Swiss Appaloosa

#### **Jackpot Reining**

Show Date: 09-05-2019

Ξ

0

0

S

Φ

1

المعار

G

۵.

>

0

5

Ð

ເກ

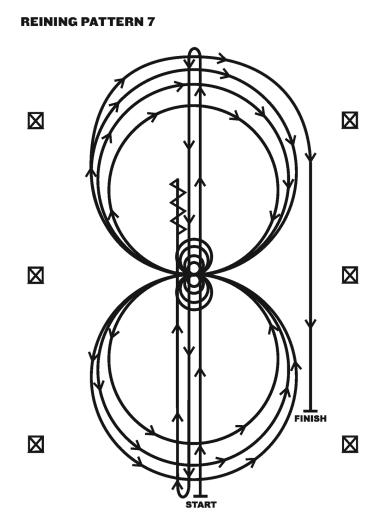
0

Т

>

>

>



- Run at speed to the far end of the arena past the end marker and do a left rollback—no hesitation.
- Run to the opposite end of the arena past the end marker and do a right rollback-no hesitation.
- 3. Run past the center marker and do a sliding stop. Back up to the center of the arena or at least ten feet (three meters). Hesitate.
- 4. Complete four spins to the right. Hesitate.
- 5. Complete four and one-quarter spins to the left so that horse is facing left wall or fence. Hesitate.
- 6. Beginning on the right lead, complete three circles to the right: the first two circles large fast; the third circle small and slow. Change leads at the center of the arena.
- 7. Complete three circles to the left: the first two circles large fast; the third circle small and slow. Change leads at the center of the arena.
- 8. Begin a large circle to the right but do not close this circle. Run straight down the right side of the arena past the center marker and do a sliding stop at least twenty feet (six meters) from the wall or fence. Hesitate to demonstrate completion of the pattern.

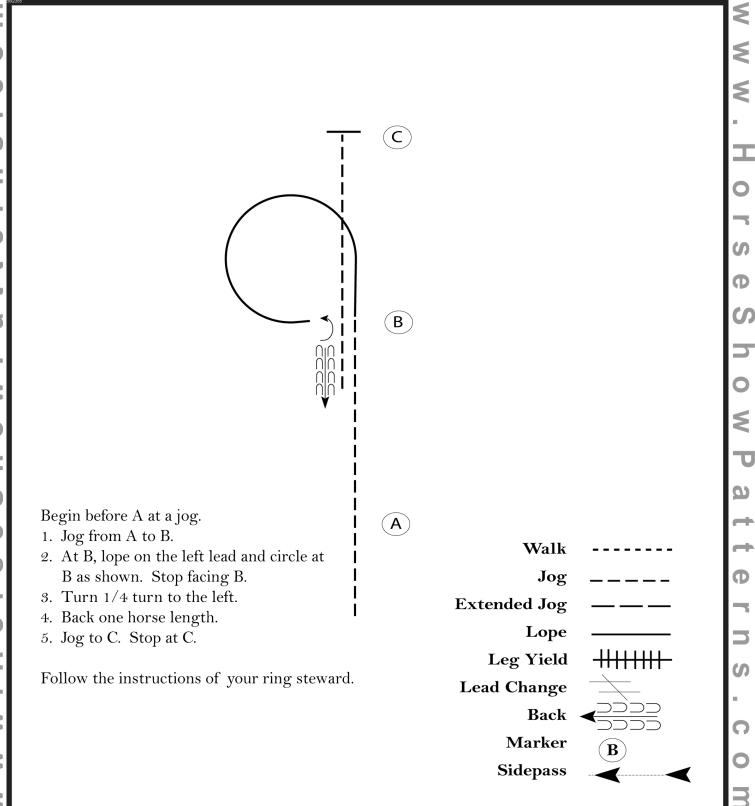
# Pattern Provided by: Swiss Appaloosa

©2019 HorseShowPatterns.com. All Rights Reserved.

#### [R/AQHAP-7]

#### **Eurocup Horsemanship**

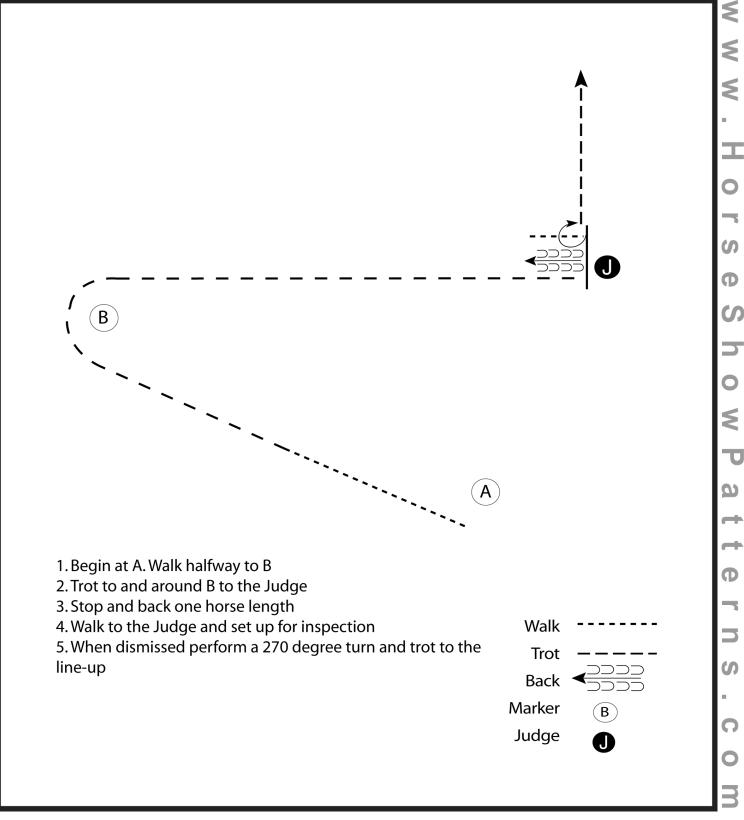
Show Date: 09-05-2019



### Pattern Provided by:

#### **Eurocup Showmanship**

Show Date: 09-05-2019



### Pattern Provided by:

# Swiss Appaloosa

©2019 HorseShowPatterns.com. All Rights Reserved.

ທ

Ð

-

g

۵.

S h o w

Φ

ເກ

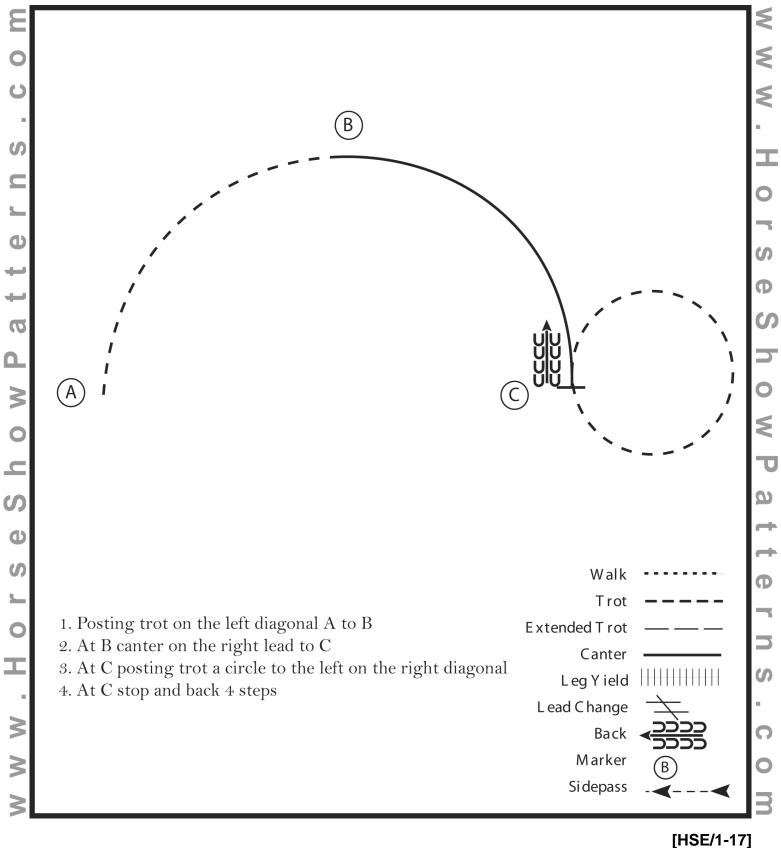
C

м w

[S/1-15]

#### **Eurocup Hunt Seat Equitation**

Show Date: 09-05-2019

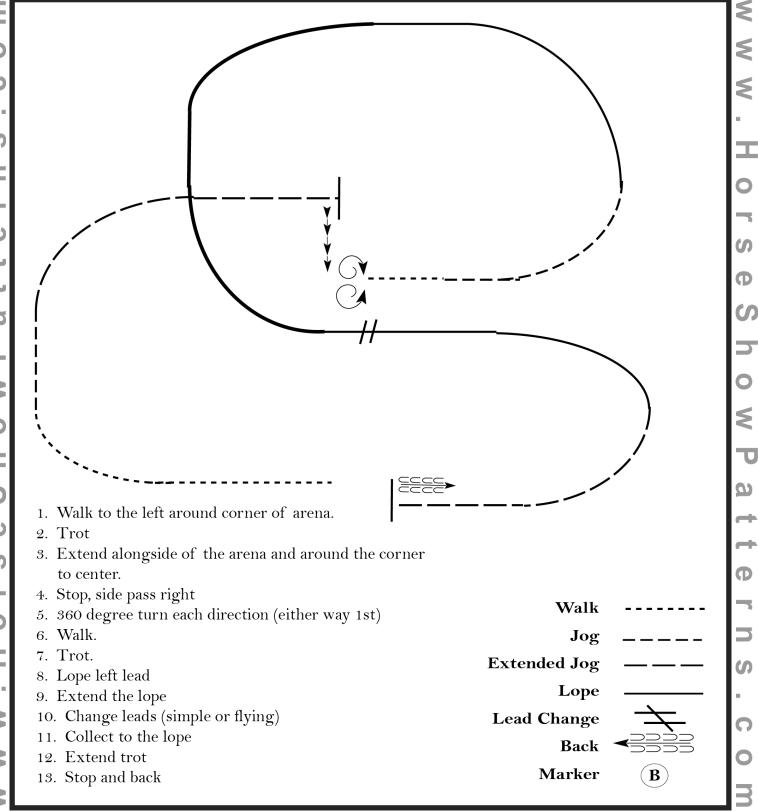


### Pattern Provided by:

Swiss Appaloosa

#### **Eurocup Ranch Riding**

Show Date: 09-05-2019

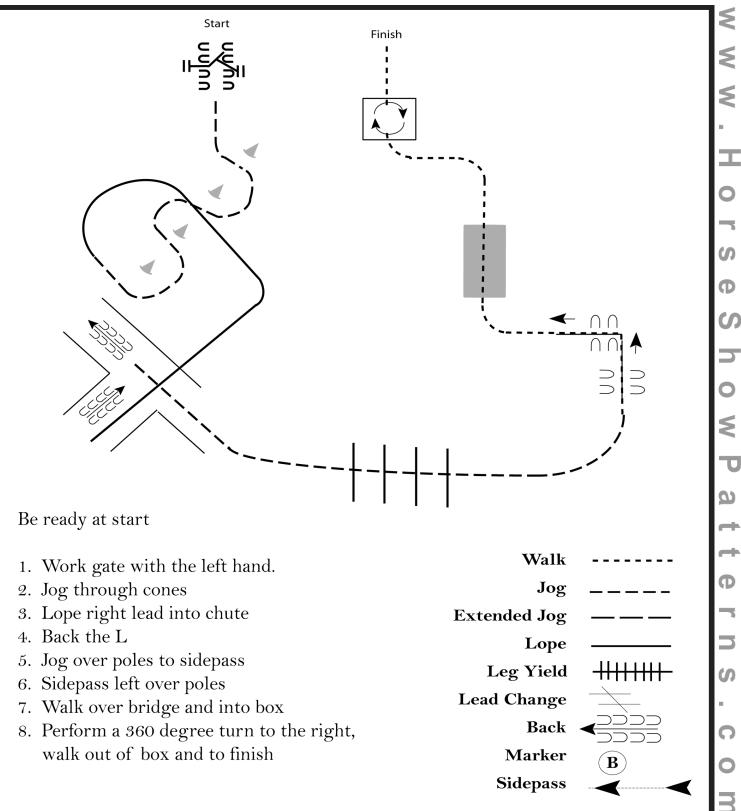


Swiss Appaloosa

[RR/3]

#### **Eurocup Trail**

Show Date: 09-05-2019



### **Pattern Provided by:**

©2019 HorseShowPatterns.com. All Rights Reserved.

Swiss Appaloosa