



Q17 - Patternheft

Western Riding	AQHA Shows	Final.
Level 1 Youth	Level 1 # 1	
Level 1 Amateur	Level 1 # 1	
Select Amateur	2	4
Level 1 Green	Level 1 # 2	
Senior	3	2
Youth	4	2
Junior	Level 1 # 3	Level 1 # 1
Amateur	4	3
Maturity	1	
Futurity	Level 1 # 2	
Reining	AQHA Shows	Final.
Level 1 (Green) Open	6	
Junior	8	9
Senior	9	10
L1 Amateur	6	

Level 1 (Green) Open	6	
Junior	8	9
Senior	9	10
L1 Amateur	6	
L1 Youth	8	
Amateur	2	8
Youth	4	6
Select Amateur	3	3
Graduate	1	
Maturity	7	
Futurity	10	

Ranch Reining	AQHA Shows
Ranch Reining Open	VRH #3
Ranch Reining Amateur	VRH #3



Working Cowhorse	AQHA Shows
Junior	3
Youth	3
Amateur	7
Senior	7
Futurity	4
Maturity	4

Copyrights:

Trail Tim Kimura

EWD Pattern Sandra Schmitz

Horseshowpatterns.com

Tim Kimura

Showmanship, Horsemanship, Marilyn Randall

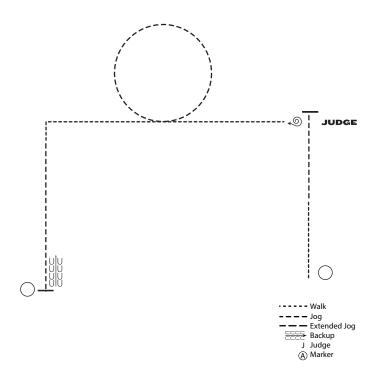
Hunt Seat Equitation

Ranch Riding Michaela Kayser

Other Patterns AQHA



Showmanship at Halter L1 Amateur / L1 Youth



- 1. Walk
- 2. Trot, stop with horse's shoulder even with judge
- 3. a) Set up
 - b) Inspection

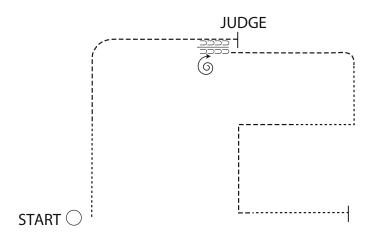
After inspection, judge will move to horse's hip

- 4. 1 3/4 turn
- 5. Walk to center
- 6. Trot circle
- 7. Walk corner
- 8. Trot to end, stop
- 9. Back 2 horse lengths, hesitate
- 10. Exit at walk or trot





Showmanship at Halter Amateur / Youth / Select Amateur

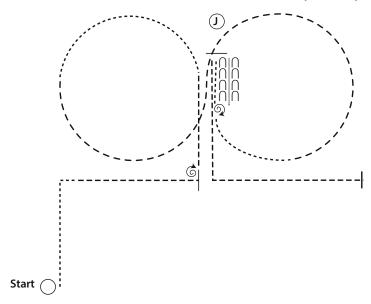




- 1. Walk
- 2. Trot to judge
- 3. a) Stop with hip at the judge and set up
 - b) Inspection
- 4. Back 2 horse lengths
- 5. 2 turns
- 6. Trot corner
- 7. Walk corner
- 8. Trot 2 corners
- 9. Walk, stop
- 10. Exit at a walk or trot



Showmanship at Halter Youth / Amateur / Select Amateur (Finals)



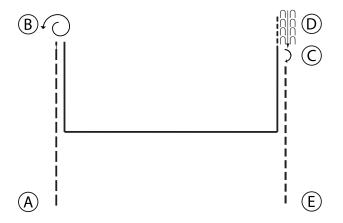
---- Walk Jog Extended Jog Backup Judge (A) Marker

- 1. Walk corner
- 2. Trot
- 3. Halt, 1 3/4 turn
- Trot towards judge and walk; trot left circle as shown
- 5. Trot, walk, right circle and walk to judge
- 6. a) Set up
 - Inspection
- 7. Back 2 horse lengths
- 8. 1 1/2 turn
- Trot left corner and stop, no set up
- Exit at walk or trot





Western Horsemanship L1 Amateur / L1 Youth

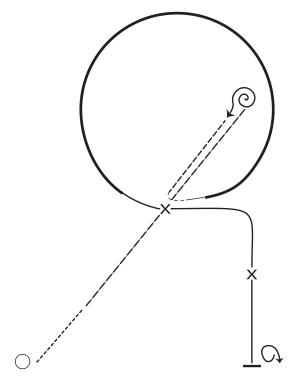




- 1. Extended jog from A to B
- 1 ½ spins to the left
- 3. Lope left lead in the shape of a 1/2 square to C
- 4. Walk from C to D
- 5. Back from D to C and do a roll back to the right
- 6. Jog from C to E



Western Horsemanship Youth / Amateur / Select Amateur



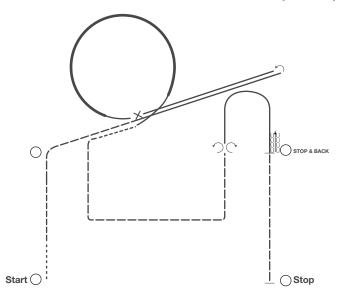
- 1. Walk
- 2. Extended jog
- 3. Stop, 1 1/2 left turn
- 4. Jog and jog corner
- Left lead lope moving into an increased pace and then collect to a lope
- 6. Change leads (if a simple change through the trot), lope corner
- 7. Simple change of leads through a trot
- 8. Left lead lope
- 9. Stop, 360° right
- 10. Exit at walk or jog







Western Horsemanship Youth / Amateur / Select Amateur (Finals)

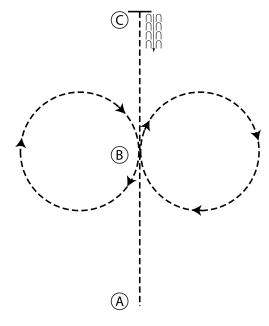


- 1. Walk with purpose
- 2. Jog, extended trot through the corner
- 3. Lope right lead on the diagonal
- 4. Stop, left roll back, left lead
- Change leads (if simple lead change, must be through trot), lope right circle with speed, collect
- 6. Walk and drop stirrups
- 7. Extended trot as shown
- Stop 360° turn both directions (either direction first)
- 9. Left lead and counter canter loop
- 10. Stop and back
- 11. Extended trot, stop and exit at walk or jog





Western Horsemanship EWD



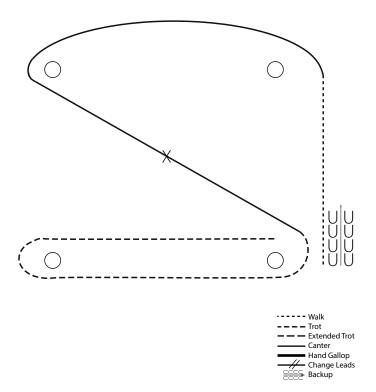


- 1. Jog A to B
- 2. At B perform a figure eight, beginning to the right
- 3. Continue the jog from B to C
- 4. At C stop and back 4 steps





Hunt Seat Equitation L1 Amateur / L1 Youth

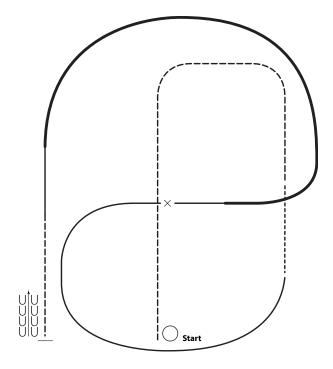


- 1. Posting trot left diagonal
- 2. At cone change to right diagonal and continue posting around cones
- Pick up the left lead and do a flying lead change or a simple lead change through trot in the middle
- 4. Continue on right lead to the cone and then hand gallop around the end cones.
- 5. Sitting trot back to the start cone.
- 6. Halt and back





Hunt Seat Equitation Youth / Amateur / Select Amateur

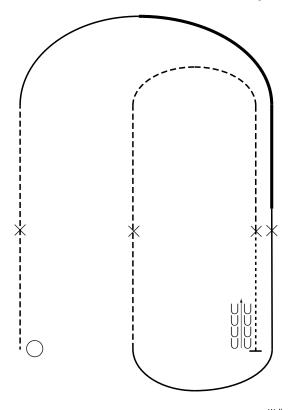




- 1. Posting trot, right diagonal for $^{1}\!/_{2}$ of the line posting trot, left diagonal around end
- 2. Transition to a walk without losing forward motion
- 3. Right lead canter
- 4. Change leads either flying or simple through trot
- Left lead canter building into a hand gallop. Collect to the canter.
- 6. Sitting trot, halt, back approx.. 2 horselength
- 7. Exit at a walk or trot



Hunt Seat Equitation Youth / Amateur / Select Amateur (Finals)



- 1. Start trotting at marker on the right diagonal.
- 2. Halfway change to the left diagonal.
- 3. Transition to the canter (rl) slowly building to a hand gallop.
- Halfway down long line, collect to the canter and change leads either flying or simple through trot.
- 5. Counter-canter, transition to the trot on the right diagonal.
- 6. Halfway up center line, change diagonals.
- 7. Halfway down line, transition to the sitting trot.
- Halt. Back up.
- 9. Exit at the walk or trot.



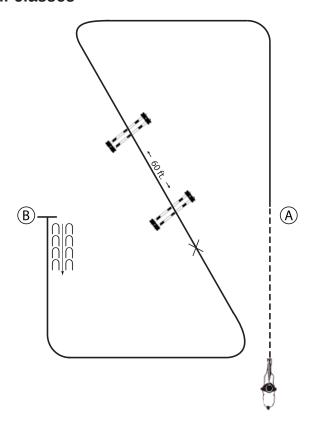
Trot Extended Trot Canter

Backup

Hand Gallop Change Leads



Hunter Hack all classes



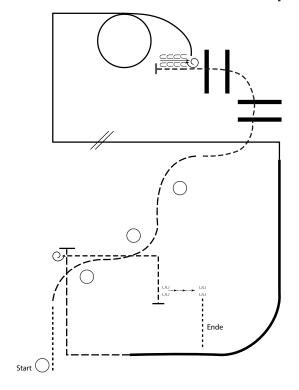
- 1. Trot to A.
- 2. At A, canter left lead.
- 3. Jump two fences.
- 4. Flying lead change (if not already done), hand gallop to B.
- 5. Stop at B, hesitate 5-10 sec., back up approx. 2 meters.



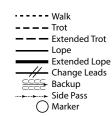




Ranch Riding Amateur / Select Amateur / Junior Open

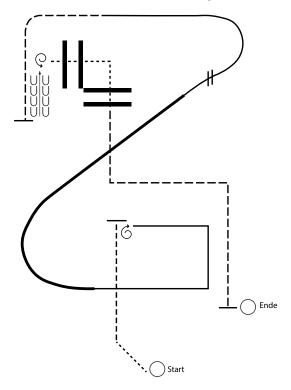


- 1. Walk
- 2. Pick up trot, ext. trot serpentine
- 3. Regular trot over logs
- 4. Stop and back
- 5. 2 1/4 turn right
- 6. Lope left lead, circle and corners
- 7. Change leads, simple or flying
- 8. Collected lope, corner, ext. the lope
- 9. Ext. trot,corner, stop
- 10. 1 3/4 turn left
- 11. Trot corner, stop
- 12. Sidepass left
- 13. Walk to exit

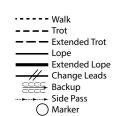




Ranch Riding L1 Amateur / L1 Youth / L1 Open / Futurity

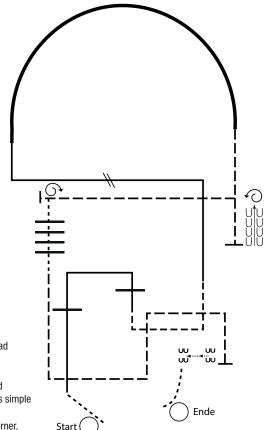


- 1. Walk
- 2. Trot, stop
- 3. 2 1/4 turn right
- 4. Lope corners
- 5. Ext. the lope, back to collected lope
- 6. Change leads, simple or flying
- 7. Left lead lope
- 8. Ext. trot corner
- 9. Stop and back
- 10. 2 1/4 turn left
- 11. Walk over
- 12. Ext. trot corners
- 13. Stop





Ranch Riding Youth / Senior Open



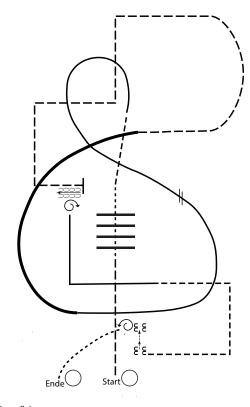
- 1. Walk
- 2. Lope right lead over logs
- 3. Trot corners
- 4. Lope left lead
- Change leads simple or flying
- 6. Right lead corner, ext. the lope
- 7. Ext. trot
- 8. Stop and back
- 9. 2 ¾ turns left
- 10. Ext. trot, stop
- 11. 1 3/4 turns right
- 12. Walk over
- 13. Ext. trot corners, stop
- 14. Sidepass right
- 15. Walk to exit








Ranch Riding Finals Junior Open / Amateur / Select Amateur Maturity

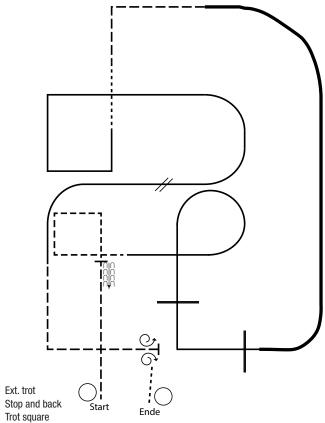


- 1. Ext. trot
- 2. Walk over logs
- 3. Trot
- 4. Lope left lead
- 5. Change lead simple or flying
- 6. Right lead
- 7. Ext. lope
- 8. Ext. trot, corners
- 9. Stop and back
- 10. 2 1/4 turns right
- 11. Lope left lead corner
- 12. Trot corners, stop
- 13. Sidepass right
- 14. 2 turns left
- 15. Walk to exit





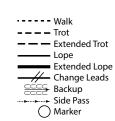
Ranch Riding Youth / Senior Open (Finals)



1. Ext. trot 2. Stop and back

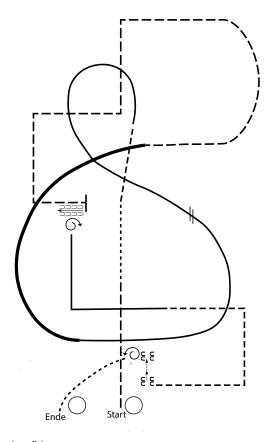
3.

- 4. Lope left lead circle and corner between logs
- 5. Ext. lope
- 6. Ext. trot corner
- 7. Walk
- 8. Lope square right lead
- Lead change simple or flying
- 10. Left lead
- 11. Ext. trot corner, stop
- 12. 2 turns left
- 13. 2 1/4 right
- 14. Walk to exit






VRH Ranch Riding

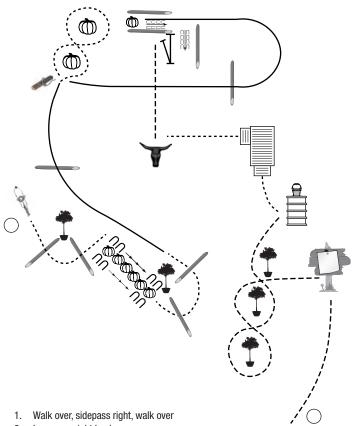


- Ext. trot 1.
- 2. Walk
- 3. Trot
- 4. Lope left lead
- 5. Change lead simple or flying
- 6. Right lead
- 7. Ext. lope
- 8. Ext. trot, corners
- 9. Stop and back
- 10. 2 1/4 turns right
- 11. Lope left lead corner 12. Trot corners, stop
- 13. Sidepass right
- 14. 2 turns left
- 15. Walk to exit

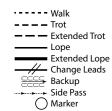




Ranch Trail

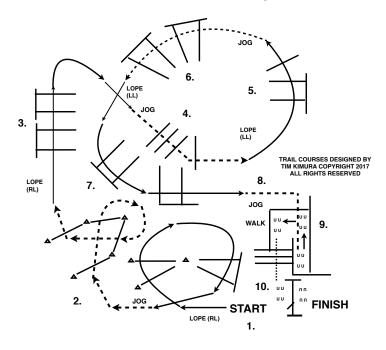


- 2. Lope over right lead
- 3. Drag log figure 8
- 4. Lope over left lead
- 5. Back up
- 6. Gate left hand
- 7. Trot to dummy, rope dummy
- 8. Bridge
- 9. Pick up bucket, trot serpentine
- 10. Ground tie and hit paper with nail to the board
- 11. Lead to exit at a trot





Trail L1 Youth / L1 Amateur / L1 Open

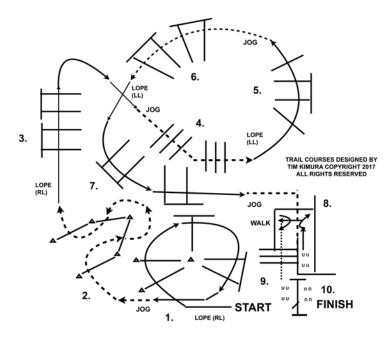


- 1. Lope over poles (rl).
- 2. Break to the jog, jog over poles and around cones.
- 3. Lope over poles (rl).
- 4. Break to the jog, jog over poles.
- 5. Lope over poles (II).
- 6. Break to the jog, jog over poles.
- 7. Lope over poles (II).
- Break to the jog, jog over pole and into chute and stop. Back straight between poles then side pass right.
- 9. Then walk over poles, and walk up to the gate
- 10. Gate: Ih open gate, walk over pole, then close gate.





Trail Youth



- 1. Lope over poles (rl).
- 2. Break to the jog, jog over poles and around cones.
- 3. Lope over poles (rl).
- 4. Break to the jog, jog over poles.
- 5. Lope over poles (II).
- 6. Break to the jog, jog over poles.
- 7. Lope over poles (II).
- Break to the jog, jog over pole and into chute and stop. Back straight between poles.

Then turn 180 degrees right and side pass to the left, and then turn another 180 degrees to the right.

- 9. Then walk over poles, and walk up to the gate.
- 10. Gate: Ih open gate, walk over pole, then close gate.



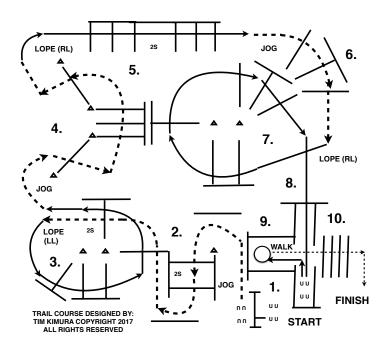
---- Walk

Extended JogLope

Extended LopeChange Leads



Trail Amateur & Select

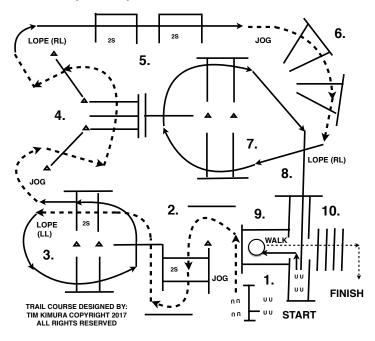


- 1. Gate: rh open, walk over pole and close gate.
- 2. Jog over poles, jog around corners.
- 3. Lope over poles (II).
- 4. Break to the jog, jog over poles, jog around cones.
- 5. Lope over poles (rl).
- 6. Break to the jog, jog over poles.
- 7. Lope over poles (rl).
- 8. Lope into chute (rl), stop, then back around corner into box.
- 9. Execute a 360° degree turn either way in the box.
- 10. Walk forward, walk over poles.





Trail Youth (Finals)

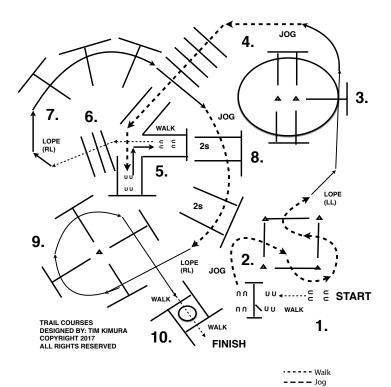


- 1. Gate: rh open, walk over pole and close gate.
- 2. Jog over poles, jog around corners.
- 3. Lope over poles (II).
- 4. Break to the jog, jog over poles, jog around cones.
- 5. Lope over poles (rl).
- 6. Break to the jog, jog over poles.
- 7. Lope over poles (rl).
- 8. Lope into chute (rl), stop, then back around corner into box.
- 9. Execute a 360 degree turn either way in the box.
- 10. Walk forward, walk over poles.





Trail Junior

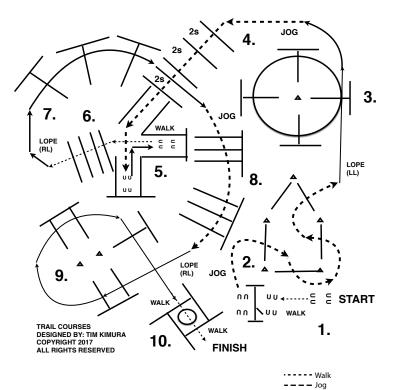


- 1. Walk up to gate. Rh open, walk over pole and close gate.
- Jog over poles, jog around cones.
- 3. Lope over poles (II)
- 4. Break to jog, jog over poles. Jog into chute and stop.
- 5. Back thru "L" and around corner.
- 6. Walk out chute, walk over poles.
- 7. Lope over poles (rl).
- 8. Break to jog, jog over poles.
- 9. Lope over poles (rl).
- Stop or break to walk. Walk into box, execute a 360° turn either direction, walk out box.

Extended Jog
Lope
Extended Lope
Change Leads
Backup



Trail Senior



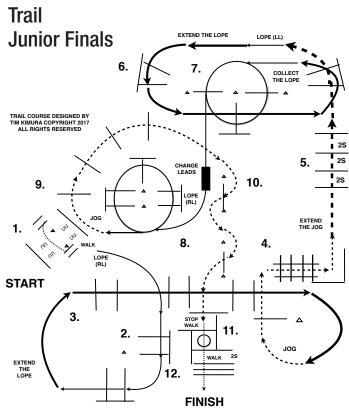
- 1. Walk up to gate. Rh open, walk over pole and close gate.
- Jog over poles, jog around cones.
- 3. Lope over poles (II).
- 4. Break to jog, jog over poles. Jog into chute and stop.
- 5. Back thru "L" and around corner.
- 6. Walk out chute, walk over poles.
- 7. Lope over poles (rl)
- 8. Break to jog, jog over poles.
- 9. Lope over poles (rl).
- Stop or break to walk.
 Walk into box, execute a 360 turn either direction, walk out box.



Extended Jog
Lope
Extended Lope
Change Leads

, ⊱ Backup



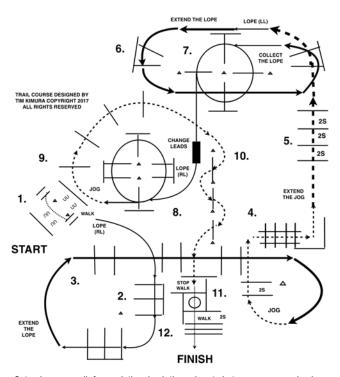


- Gate: rh open, walk forward, then back through gate between cones and poles. Then walk forward and close gate.
- 2. You may walk forward again, then lope over poles (rl)
- 3. Extend the lope over poles (rl)
- 4. Break down to the jog, then jog over poles.
- 5. Extend the jog and extend the jog over poles
- 6. Lope (II) then extend the lope over poles (II)
- 7. Collect the lope, then lope over poles (II)
- 8. Change leads simple or flying then lope over poles (rl).
- 9. Break down to the jog, jog over poles.
- 10. Jog thru serpentine, jog over poles.
- Jog over pole and stop, then walk into box, execute a 360° turn either way, walk out box.
- 12. Walk over poles.





Trail Senior Finals



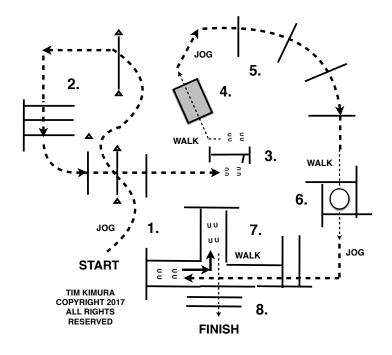
- Gate: rh open, walk forward, then back through gate between cones and poles.
 Then walk forward and close gate.
- 2. You may walk forward again, then lope over poles (rl).
- 3. Extend the lope over poles (rl).
- 4. Break down to the jog, then jog over poles.
- 5. Extend the jog and extend the jog over poles.
- 6. Lope (II) then extend the lope over poles (II).
- 7. Collect the lope, then lope over poles (II).
- 8. Change leads simple or flying then lope over poles (rl).
- 9. Break down to the jog, jog over poles.
- 10. Jog thru serpentine, jog over poles.
- Jog over pole and stop, then walk into box, execute a 360° turn either way, walk out box.
- 12. Walk over poles.







Trail In Hand



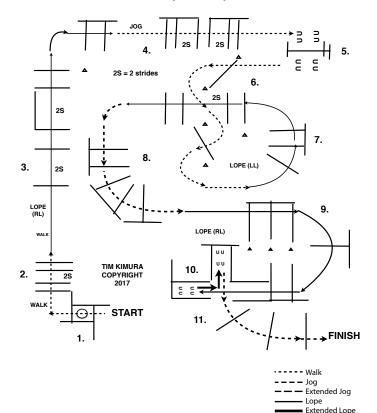
- 1. Jog thru serpentine, jog over poles.
- 2. Jog over poles.
- 3. Jog up to gate: Ih work gate.
- 4. Walk over bridge.
- 5. Jog over poles.
- 6. Stop or break to the walk, walk into box, execute a 360 turn right, walk out box.
- 7. Jog over poles, jog into chute, stop, back "L" around corner.
- 8. Walk over poles.



---- Walk
---- Jog
---- Extended Jog
Lope
Extended Lope
Change Leads
Backup



Trail Amateur & Select (Finals)



- . Walk into box, execute a 360° turn, either direction, walk out box.
- 2. Walk over poles.
- 3. Lope over poles (rl).
- 4. Break to jog, jog over poles.
- 5. Jog to gate. Gate rh walk over pole and close gate.
- 6. Jog thru serpentine, jog over poles.
- 7. Lope over poles (II).
- 8. Break to jog, jog over poles.
- 9. Lope over poles, (rl).
- 10. Lope into chute and stop in chute. Back between poles, back around corner.
- 11. Jog out chute, jog over poles.

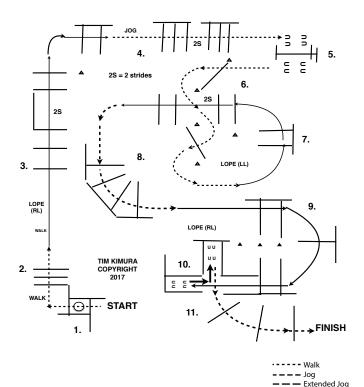


Change Leads

→ Backup



Trail SSA Graduate



- Walk into box, execute a 360° turn, either direction.
 Walk out box.
- 2. Walk over poles.
- 3. Lope over poles (rl).
- 4. Break to jog, jog over poles.
- 5. Jog to gate. Gate rh walk over pole and close gate.
- 6. Jog thru serpentine, jog over poles.
- 7. Lope over poles (II).
- 8. Break to jog, jog over poles.
- 9. Lope over poles, (rl).
- 10. Lope into chute and stop in chute. Back between poles, back around corner.
- 11. Jog out chute, jog over poles.

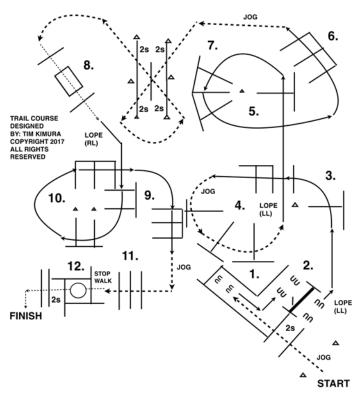


Lope Extended Lope

Change Leads Backup



Trail Futurity

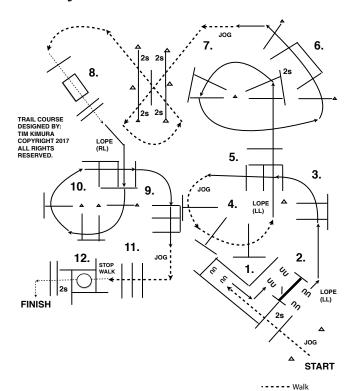


- 1. Jog over poles, jog into chute, stop and back to gate.
- 2. Gate: Ih open, walk over pole, and then close gate.
- 3. Lope over poles (II).
- 4. Break to the jog, jog over poles.
- 5. Lope over 4 poles (II).
- 6. Lope over 3 more poles (II).
- 7. Break to the jog, jog over poles, jog around cones.
- 8. Stop or break to the walk, walk over poles and bridge.
- 9. Lope over 4 poles (rl).
- 10. Lope over 6 more poles (rl).
- 11. Break to the jog, jog over poles, stop in gap before box.
- Walk over pole and into box, execute a 360° turn either way, then walk out box, and walk over poles.





Trail Maturity



- 1. Jog over poles, jog into chute, stop and back to gate.
- 2. Gate: Ih open, walk over pole, and then close gate.
- 3. Lope over poles (II).
- 4. Break to the jog, jog over poles.
- 5. Lope over 6 poles (II).
- Lope over 4 more poles (II). 6.
- 7. Break to the jog, jog over poles, jog around cones.
- 8. Stop or break to the walk, walk over poles and bridge.
- 9. Lope over 5 poles (rl).
- 10. Lope over 6 more poles (rl).
- 11. Break to the jog, jog over poles, stop in gap before box.
- 12. Walk over pole and into box, execute a 360° turn either way, then walk out box, and walk over poles.

Joq Extended Jog

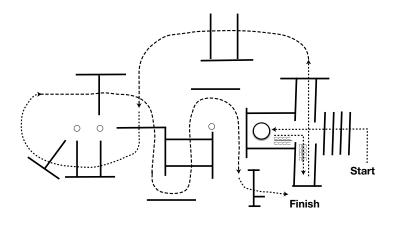
Lope

→ Backup

Extended Lope Change Leads



Trail EWD





- 1. Walk over poles into chute
- 2. Stop, 360° turn either way
- 3. Back up
- 4. Walk over pole
- 5. Trot over poles
- 6. Walk over poles
- 7. Jog over poles
- 8. Walk through open gate





Die Deutsche Quarter Horse Association wünscht allen Teilnehmern viel Erfolg und faire Wettkämpfe in der Aachener Soers!

